GES Roundtrip Plus | Trailer Dimensions



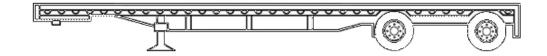
We have a wide variety of specialty equipment available:

Flatbed

Maximum Freight Dimensions

Length 48 feet

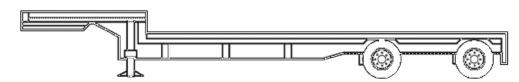
Width 8.5 feet (102") Height 8.5 feet (102")



Single-Drop Deck (aka Stepdeck)

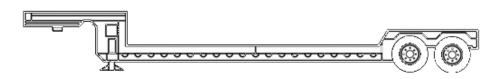
Maximum Freight Dimensions

Main DeckMax. Dims.Length37 feetWidth8.5 feet (102")Height10 feet (120")



Front Deck Max. Dims.
Length 11 feet
Width 8.5 feet (102")
Height 8.5 feet (102")

Double-Drop Deck



Max. Dims.

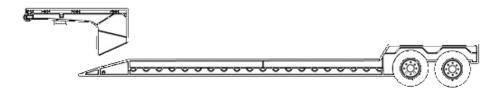
8.5 feet (102")

9 feet

Maximum Freight Dimensions

Front Deck Max. Dims. **Rear Deck** Main Deck Max. Dims. Length 29 feet Length 10 feet Length Width 8.5 feet (102") Width 8.5 feet (102") Width 11.5 feet (138") Height 8.5 feet (102") 10 feet (120") Height Height

Double-Drop w/Detachable Deck (aka Lowboy, RGN)



Maximum Freight Dimensions

Main Deck	Max. Dims.	Front Deck	Max. Dims.	Rear Deck	Max. Dims.
Length	29 feet	Length	10 feet	Length	9 feet
Width	8.5 feet (102")	Width	8.5 feet (102")	Width	8.5 feet (102")
Height	12 feet (144")	Height	8.5 feet (102")	Height	10 feet (120")

GES Roundtrip Plus | Trailer Dimensions




Enclosed Box Trailer (aka Dry Van)

Maximum Freight Dimensions

Length 52.5 feet

Width 8 feet 5 inches (100") Height 9 feet 2inches (110")



Stretch Flatbed

Maximum Freight Dimensions

Length 45-80 feet Width 8 feet (96") Height 8.5 feet (102")



Stretch Single-Drop Deck



Maximum Freight Dimensions

Main Deck Max. Dims. **Front Deck** Max. Dims. Length 38-63 feet Length 10 feet Width 8 feet (96") Width 8 feet (96") Height 10 feet (120") Height 8.5 feet (102")

Stretch Double-Drop Deck - 2 or 3 axle (depending on weight)



Maximum Freight Dimensions

Main Deck	Max. Dims.	Front Deck	Max. Dims.	Rear Deck	Max. Dims.
Length	29-50 feet	Length	10 feet	Length	9 feet
Width	8.5 feet (102")	Width	8.5 feet (102")	Width	8.5 feet (102")
Height	8.5 feet (102")	Height	8.5 feet (102")	Height	10 feet (120")