Exhibitor Services Manual Table of Contents

All orders are governed by the GES Payment Policy and GES Terms & Conditions of Contract as specified in this Exhibitor Services Manual.

First Hawaiian International Auto Show Hawaii Convention Center March 29 - 31, 2019

GES Information and Order Forms	3
Show Information	4
Show Information	4
General Information	6
Tips for New Exhibitors	7
Required Forms	9
Payment and Credit Card Charge Authorization	9
Domestic Third Party Billing Request	10
International 3rd Party Billing Request	11
Booth Furnishings	12
Carpet Brochure	12
Carpet Order Form	13
Standard Furniture Brochure	14
Furniture & Accessories Order Form	16
Digital File Preparation	18
Graphics & Signage Order Form	20
Standard Graphics Brochure	21
Shipping, Drayage and Material Handling	22
Material Handling/Drayage Information	22
Important Freight Guidelines for Hawaii	25
Material Handling/Drayage Order Form	27
Special Handling Brochure	29
Advance Shipping Labels	30
Advance to Hawaii Shipping Labels	31
Pre-Printed Bill of Lading (BOL) / Outbound Labels Request	32
Freight Service Questionnaire	33
Labor and Equipment	34
Installation and Dismantling Order Form	34
Forklift Order Form	36
Hanging Sign / Truss Labor Information	38
Hanging Sign Labor Order Form	39
Booth Layout - Hanging Signs	43
Hanging Sign Shipping Labels	44
Utilities	45
Electrical Checklist	45
Electrical Safety Regulations	46
Electrical Frequently Asked Questions	48
Electrical Outlets Order Form	51
24-Hour Electrical Outlets Order Form	52
Lighting Order Form	53



022601382

Exhibitor Services Manual Table of Contents

All orders are governed by the GES Payment Policy and GES Terms & Conditions of Contract as specified in this Exhibitor Services Manual.

First Hawaiian International Auto Show Hawaii Convention Center

March 29 - 31, 2019

Electrical Floorwork Labor Order Form	54
Electrical Booth Work Labor Order Form	56
Booth Layout - Electrical	58
Exhibitor Appointed Contractors (EACs) and Third Parties	59
Notice of Intent to Use EAC and Policies and Procedures	59
Agreement and Rules and Regulations between GES and EAC	60
Regulations and Guidelines	62
Show Site Work Rules	62
Stop. Think. Safety.	63
Fire Regulation Information	64
Operation of All Mechanical Lifts	65
GES Payment Policy	66
GES Terms and Conditions of Contract	67

Additional Service Order Forms	70
Internet Wireless	71
Index	73





One Place for Exhibit Planning Ordering and Management

ExpressoSM by GES is a simple to navigate, picture-driven system customized specifically for your show.

It's more than just your exhibitor manual online.

Exhibitors can:

- · Order exhibit products and services for multiple booths
- · View account order history
- View important show and event information
- Track small packages and inbound shipments
- Download the show schedule into Outlook or iCalendar
- Print shipping labels
- Chat with our award-winning GES National ServicenterSM

Order Everything You Need for Your Show



- Go to https://e.ges.com/022601382/esm
- Log in or sign up with a new account
- · Browse products and services and you will be guided through the ordering process





Show Information

All orders are governed by the GES Payment Policy and GES Terms & Conditions of Contract as specified in this Exhibitor Services Manual.

First Hawaiian International Auto Show

Hawaii Convention Center March 29 - 31, 2019

Questions?



- Chat with us http://www.ges.com/chat
- Contact us online: https://e.ges.com/022601382/contactus/esm

Official Service Provider

Global Experience Specialists, Inc. (GES)
Phone (in USA): (800) 475-2098 International Calls: (702) 515-5970
FAX (in USA): (866) 329-1437 International Faxes: (702) 263-1520

Las Vegas, NV 89118-4702

GES will be onsite to assist you in coordinating any last minute services, order additional products, and to answer any questions you may have.

Show Information

Aisle Carpet Color: Custom Roadway

Carpet Order Deadline Feb 13

Discount Deadline Date

Tuesday, February 26 GES orders must be received with payment by this date.

Exhibitor Move In

Wednesday, March 27 8:00 AM - 5:00 PM (Direct shipments to Exhibit Site March 27 Only)
Thursday, March 28 8:00 AM - 1:00 PM Vehicle Placement - Show ready by 1:00pm for VIP

Preview

Show Hours

Friday,	March 29	12:00 PM -	10:00 PM
Saturday,	March 30	10:00 AM -	10:00 PM
Sunday,	March 31	10:00 AM -	7:00 PM

Exhibitor Move Out

Sunday, March 31 7:00 PM - 11:00 PM Vehicles must be removed by 9:30pm Monday, April 1 8:00 AM - 2:00 PM Carriers must be checked in by 11:00am

Carrier Check-in Post-Show

Monday, April 1 11:00 AM Carriers post-show must be checked-in by this time.

Facility Clear

Monday, April 1 2:00 PM All exhibitor materials must be removed.

Carrier Pick Up Post-Show from CA Warehouse

Tuesday, April 16 8:00 AM Carrier pick-up post show from warehouse begins. Monday, April 22 3:30 PM Carrier pick-up post show from warehouse ends.

In addition, carriers must be directed to pick up outbound shipments at the GES warehouse. Shipments that are loaded at the facility will be charged a surcharge.

^{**}Please refer to the Important Freight Guidelines for Hawaii section for more details.

Advance Shipments to Warehouse/ Post Show Pickup:

c/o GES First Hawaiian International Auto Show (Your Company Name & Booth Number) 5560 Katella Ave Cypress, CA 90630 USA

Advance Shipments to Hawaii Warehouse:

c/o GES First Hawaiian International Auto Show (Your Company Name & Booth Number) c/o ICS 1004 Makepono Street Honolulu, HI 96819 USA

Shipments should arrive on or between:

February 11 - March 12, 2019 Hours for receiving are Monday - Friday, 8:00 AM - 3:30 PM

Shipments should arrive on or between:

March 13 - 22, 2019 Hours for receiving are Monday - Friday, 8:00 AM - 3:30 PM

General Information

All orders are governed by the GES Payment Policy and GES Terms & Conditions of Contract as specified in this Exhibitor Services Manual.

First Hawaiian International Auto Show Hawaii Convention Center March 29 - 31, 2019

What is an Official Service Provider?

- GES has been selected as the Official Service Provider by the show organizer to design and produce your show.
- We can save you time and money with our insight and experience of the show process. As the Official Service Provider, GES will assist you in your pre-show planning from start to finish.
- · We are at your service for all your exhibiting needs.

GES Show Services

- Carpet
- · Booth Furniture and Accessories
- · Custom Exhibits and Rental Exhibits
- Graphics
- · Installation and Dismantle Services
- Overhead Lighting and Rigging
- Electrical Services

Work Zone



Customer acknowledges that the show site and surrounding areas are active work zones. Customer, its agents, employees and representatives are present on the show floor at their own risk.

How Can I Order My Show Services?



Expresso is GES' planning, ordering and management system. Order everything you need for your tradeshow exhibits, view account order history, download the show schedule and more.

- Go to https://e.ges.com/022601382/esm
- Log in or sign up with a new account
- Browse products and services and you will be guided through the ordering process



GES National Servicenter® provides consistency and continuity of customer service for exhibitors at shows:

- Phone: (800) 475-2098 / Fax: (866) 329-1437
- International phone: (702) 515-5970 / Fax: (702) 263-1520
- Contact us online: https://e.ges.com/022601382/contactus/esm

GES Servicenter® is on-site to place any last-minute orders and provide show information while at show site.

Exhibitor Services

 Our Exhibitor Services team is responsible for answering exhibitor questions, processing your orders and handling any special requests.

022601382

Tips for New Exhibitors

All orders are governed by the GES Payment Policy and GES Terms & Conditions of Contract as specified in this Exhibitor Services Manual.

First Hawaiian International Auto Show Hawaii Convention Center March 29 - 31, 2019

First Time Exhibitors

Exhibiting for the first time can be confusing and stressful. GES is here to make your ordering process as simple and stress free as possible. GES will be on-site at the show to assist you in coordinating any last-minute services, order additional products and answer any questions you may have. Save money by ordering early! Order by the Discount Deadline of February 26, 2019 for best pricing.

For quick and easy ordering, visit the Expresso online ordering site: http://e.ges.com/022601382/esm

Details Matter When Shipping

Material Handling is the unloading of your exhibit materials. The service includes delivery to your booth, handling of empty containers to and from storage and removal of your materials from your booth for reloading onto your outbound carrier. This is not to be confused with the cost to transport your exhibit material to and from the event.

- Unloading the freight and delivery to your booth is not included. Avoid unexpected costs at show site and estimate the cost for this service. http://e.ges.com/022601382/item/200500
- We understand that your calculation is only an estimate. Invoicing will be done from the actual weight. Adjustments will be made accordingly.
- Save by combining shipments. A minimum charge applies for each shipment under 200 lbs.
- Make sure that a Bill of Lading is filled out completely for each shipment.
- Confirm that your driver has the correct dates and times that your shipment needs to be delivered and picked up.
- Use provided shipping labels to make sure show name, booth number and other vital information is provided.

Shipping, Drayage and Material Handling: http://e.ges.com/022601382/shippinghandling/esm

Dot Your I's and Cross Your T's

Please be aware that a valid credit card is required for all forms of payment. We require your credit card charge authorization to be on file with GES even if you are paying by check or wire transfer.

- Make sure your credit card information is complete and correct, including the expiration date.
- Review GES Payment Policy and the Terms and Conditions of Contract.
- Clearly indicate when paying by check. All check payments should be returned to:

GES Bank of America P.O. Box 96174 Chicago, IL 60693

Bank ACH/wire transfer payment information

Beneficiary: **GES** If requested, following is the physical address for

c/o Bank of America Account #: 7188101819 routing identifiers:

Wire ABA Routing #: 026009593 Bank of America, Wire Transfer-Customer Services TX1-492-07-14 ACH ABA Routing #: 071000039 2000 Clayton Road

Dallas, TX 75202-3714 USA SWIFT Address: BOFAUS3N Concord, CA 94520 USA

Telephone # (702) 263-2795 or CHIPS Address: 0959

(702) 914-5112

022601382

G-10 072817

901 Main Street,

For ACH/Wire Transfer send the following information to GES via email to Cash Application Team at cashapplication@ges.com.

- Exhibiting company name, show name, show facility
- Date and amount of wire transfer
- Bank and country where transfer originated



No Tipping

GES work rules prohibit the solicitation or acceptance of tips in cash, products or gifts of any kind by any employee. Our employees are paid appropriate wages denoting professional status; therefore, tipping of any kind is prohibited.

Where Did My Crates Go?

After your exhibit is set-up and your products displayed, you must place "empty" stickers on your empty containers for storage during the show. At show site a kiosk with a floor plan and color coded "empty" stickers will be available. Crews will clear the floor of all "empty" stickered containers to clear room for other freight.

- Simply write your booth number, company and show name on the sticker and place the container in the aisle. It will be stored throughout the exposition and then returned to your booth upon show close.
- Place stickers on all four (4) sides of the crate.
- Please label your empty containers as soon as possible to keep your area clear and make it easier to prepare your booth.

Don't Forget to Take Out the Trash

Exhibitors planning on disposing of booth properties and/or floor covering at the end of the show should pre-order this service. In the event that excessive booth properties and/or floor covering are abandoned/left on the floor at the conclusion of a move-out, a dumpster fee will be billed to the exhibiting company.

Keeping Up Appearances

Pay close attention to your booth size when ordering items based on booth sq. footage or quantity of decorating items. Please do not order more than what will comfortably fit in your space.

- Exhibitors that order two (2) standard pre-cut carpet pieces should keep in mind that there will be a visible seam where the pieces of carpet are placed together. GES cannot guarantee that carpet colors will be an exact match due to dye lot differences.
- Order just enough carpet to fit your standard booth space. A 10' x 10' booth should not order 10' x 20' carpet.
- We custom cut carpet to fit your needs.

It's All About the Padding

Ordering carpet for your booth? Think about the kind of padding you need if you are going to be on your feet all day. That little extra cushion can make all the difference at the end of the day.

Carpet and Padding: http://e.ges.com/022601382/carpet/esm

Electrical Outlets Not Included

Need power for that lamp or arm light in your booth? Electrical outlets must be ordered separately for your booth space through the electrical service provider. Be sure to indicate if the wiring should run under your booth carpet or not.

Electrical Equipment Rental: http://e.ges.com/022601382/electrical



- Booth Layout is required to process your electrical orders.
- Carefully read the electrical labor rules. Some outlets do not include labor in pricing.

What Goes Up Must Come Down

If labor is needed for your booth space at the time of move-in, you will also need labor for move-out. Remember, what you put up must be taken down.

- See Labor Information form for rules specific to the show. Work rules can vary based on show location.
- Gratuities in any form, including cash, gifts, or labor hours for work not actually performed are prohibited by GES.
- All rates are subject to change if necessitated by increased labor and material costs.
- · Pre-order labor to save.

Labor Services: http://e.ges.com/022601382/LaborandEquipment/esm



022601382

Payment and Credit Card Charge Authorization

All orders are governed by the GES Payment Policy and GES Terms & Conditions of Contract as specified in this Exhibitor Services Manual.

First Hawaiian International Auto Show

Hawaii Convention Center March 29 - 31, 2019 Form Deadline Date: February 26, 2019

Exhibiting Firm Company Name		Name of Primary Contact	Booth Number
Street Address	City, State, Zip/Country	Primary Contact Phone	Email
Phone	Fax	Name of Secondary Contact (Optional)
Name of Contact at Booth/Show Site	Phone	Secondary Contact Phone	Email
Please indicate if you will be using a Third Party for billing of services: No Yes - Please return Third Party Billing Request form		GES invoice Sent to: Primary Contact Sec	ondary Contact

Payment Information

- Please complete the information and return payment in full with this form and your orders. You may choose to pay by credit card, check or bank wire transfer, however, we require your credit card charge authorization to be on file with GES.
 Only submitting your Credit Card Authorization? Do it online: http://e.ges.com/022601382/item/2222
- All balances must be paid at the conclusion of the event. You agree to late fees up to 1.5% per month on any balance not paid at the conclusion of the event, or balance left without appropriate credit card on file.
- For your convenience, we will use this authorization to charge your credit card for any additional amounts ordered by your representative or services
 rendered to your company for this event.
- GES will charge a convenience fee for each request to reprocess payment to an alternate credit card in order to cover incremental processing costs.
 An alternate credit card is a credit card different than the one used to process your initial payment in accordance with GES payment policy. The convenience fee will be quoted at the time your request is made to reprocess payment. The convenience fee will be added to your account balance and settled utilizing the new credit card provided.

GES requires the highest standards of integrity from all employees. Please call our confidential Always Honest Hotline at (866) 225-8230 to report fraudulent or unethical behavior.

Bank ACH/Wire Transfer Payment Information

Beneficiary: c/o Bank of America 901 Main Street, TX1-492-07-14 Dallas, TX 75202-3714 USA Telephone # (702) 263-2795

Telephone # (702) 263-2795 or (702) 914-5112 GES Account #: 7188101819

Wire ABA Routing #: 026009593 ACH ABA Routing #: 071000039 SWIFT Address: BOFAUS3N If requested, following is the physical address for routing identifiers:

identifiers:

Bank of America, Wire Transfer-Customer Services 2000 Clayton Road, Concord, CA 94520 USA

For ACH/Wire Transfer send the following information to GES via email to Cash Application Team at cash-application@ges.com.

- Exhibiting company name, show name, show facility, and booth number
- Date and amount of wire transfer
- Bank and country where transfer originated

Credit Card Charge Authorization (Required for All Forms of Payment)

CHIPS Address: 0959

All information must be provided. Your order will not be processed if any information is missing. We require your credit card charge authorization to be on file with GES even if you are paying by check or bank wire transfer.

Cardholder Name - Please	e Print				
Billing Address					
information to better serve	er that I have accepted GES Payment Policy and GES Terms 8 my need for GES services at future events.	MM/YY	State MasterCard VISA American Express uding authorization for G	☐ Corpor ☐ Persor	al Card sonal
Please Sign	Cardholder Signature Cardholder Name - Please Print	Date	Check Numb Total Che Payment Total Cre	eck	MM/DD/YY Check Dated \$

Review and Return

Credit Card Payments Return to Fax: (866) 329-1437 • International Fax: (702) 263-1520 Check Payments Return to GES • Bank of America P.O. Box 96174, Chicago, IL 60693



Domestic Third Party Billing Request

All orders are governed by the GES Payment Policy and GES Terms & Conditions of Contract as specified in this Exhibitor Services Manual.

First Hawaiian International Auto Show Hawaii Convention Center March 29 - 31, 2019

Form Deadline Date: February 26, 2019

Company Name		Email		Phone Number	В	ooth Number
Return this form	n when a Third Party (any	party other than	exhibiting company)	("AGENT") sho	uld be billed	for services.
Step 1. Provid	e the Exhibiting C	ompany cont	act information	and signat	ure	
Exhibiting Company Name						
Exhibiting Company Addre	ss			City	State	Zip/Country
Phone	Fax	Сог	ntact's Email Address			
Please	X			I agree in p	lacing this order	that I have accepted
Sign	Exhibiting Company Authorized	Signature				nd GES Terms & ding authorization for
				GES to reta	in personal infor	mation to better serve
	Exhibiting Company Authorized	Name - Please Print	Date	my need	for GES service	s at future events.
Step 2. Check	services below to	invoice to	the Third Party			
	ne Third Party <u>is not</u> to be inv mplete Payment and Credit (
☐ Electrical Outlets ☐ Material Handling ☐ Other (Please Spec	Rental Carpet	Exhibit Systems Rental Furniture	☐ GES Logistics ☐ Signs	□I & D Labor	∏Fo	orklift Labor
Step 3. Provid	e the Third Party	contact infor	mation			
Third Party Company Nam	e					
Third Party Company Addr	ess			City	State	Zip/Country
Phone	Fax	Cor	ntact's Email Address			
Step 4. Compl	ete Third Party Cr	edit Card Ch	narge Authoriza	tion with si	gnature	
Cardholder Name - Please	Print					
Billing Address				City	State	Zip/Country
Account Number			Expiration Date	MasterCard	_	orporate Card
			MM/YY	│	_	ersonal Card
Please Sign	X					that I have accepted
Olgii	Third Party Cardholder's Signate	ıre		Conditions of GES to reta	of Contract, incluing personal information	nd GES Terms & ding authorization for mation to better serve
	Third Party Cardholder's Name	Please Print	Date	my need	TOT GES SERVICE	s at future events.
is ultimately responsible t	eny any Third Party Billing Request or payment of charges for service ice before the last day of the show,	es requested by Exhibi	ting Company or its Agents	and for all acts and/	or omissions of	its Agents. If an

check or bank wire transfer.

Review and Return: Return to Fax: (866) 329-1437 • International Fax: (702) 263-1520

Conditions of Contract, and GES' Payment Policy apply to both the Exhibiting Company and all Agents. We require your complete credit card information even if you are paying by



International Third Party Billing Request

All orders are governed by the GES Payment Policy and GES Terms & Conditions of Contract as specified in this Exhibitor Services Manual.

First Hawaiian International Auto Show Hawaii Convention Center March 29 - 31, 2019 Form Deadline Date: February 26, 2019

Booth Number Company Name Phone Number Return this form when a Third Party (any party other than exhibiting company) ("AGENT") should be billed for services. Step 1. Provide the Exhibiting Company contact information and signature **Exhibiting Company Name Exhibiting Company Address** City State Zip/Country Phone Contact's Fmail Address Fax MasterCard Corporate Card Account Number Expiration Date □VISA Personal Card MM/YY ☐ American Express **Please** I agree in placing this order that I have accepted X GES Payment Policy and GES Terms & Sign Exhibiting Company Authorized Signature Conditions of Contract, including authorization for GES to retain personal information to better serve my need for GES services at future events and have advised all of my AGENTS of the same. Exhibiting Company Authorized Name - Please Print Date Step 2. Check services below to invoice to the Third Party If the Third Party is not to be invoiced for "All Services", please select specific services below. Exhibitor will need to ☐ All Services complete Payment and Credit Card Authorization and submit with this form if Third Party is not to be invoiced for all services. ☐ Electrical Outlets ☐ Electrical Labor ☐ Exhibit Systems GES Logistics ☐I & D Labor Forklift Labor ☐ Rental Carpet ☐ Rental Furniture Signs Other (Please Specify) Step 3. Provide the Third Party contact information Third Party Company Name Third Party Company Address State Zip/Country City Fax Contact's Email Address Step 4. Complete Third Party Credit Card Charge Authorization with signature Cardholder Name - Please Print Billing Address Zip/Country City State ☐MasterCard ☐ Corporate Card **Account Number Expiration Date** □ VISA Personal Card MM/YY ☐ American Express **Please** I agree in placing this order that I have accepted X GES Payment Policy and GES Terms & Sign Third Party Cardholder's Signature Conditions of Contract, including authorization for GES to retain personal information to better serve my need for GES services at future events and have advised all of my AGENTS of the same. Third Party Cardholder's Name - Please Print Date GES reserves the right to deny any Third Party Billing Request that is not complete or received by the deadline date. It is understood and agreed that the Exhibiting Company is ultimately responsible for payment of charges for services requested by Exhibiting Company or its Agents, and for all acts and/or omissions of its Agents. If an Agent does not pay the invoice before the last day of the show, charges will revert to the Exhibiting Company. All Invoices are due and payable upon receipt. GES Terms & Conditions of Contract, and GES' Payment Policy apply to both the

GES

022601382

013019

G-3b 011819

Exhibiting Company and all Agents. We require your complete credit card information even if you are paying by check or bank wire transfer

Review and Return: Return to Fax: (866) 329-1437 • International Fax: (702) 263-1520


Carpet

Standard

Standard is conventional filament nylon carpet that is re-used for pre-cut sizes and new for custom-cut orders.

Includes:

- Standard 100% recyclable color options include Blue Jay, Pepper, and Black
- · Custom Cut includes 4 mil poly covering
- Available in pre-cut sizes
- Installation and pick-up at the close of the show
- Front edge taping



The leaf symbol indicates recyclable or eco-friendly materials, per manufacturer's specifications.

Colors may vary due to facility lighting, printing limitations and dye lot differences. Some items may not be available at all locations. See order form for details. Styles of items portrayed on this brochure may vary in some locations.



C-1 012919 Cstm 013019 022601382

Carpet Order Form

All orders are governed by the GES Payment Policy and GES Terms & Conditions of Contract as specified in this Exhibitor Services Manual.

First Hawaiian International Auto Show Hawaii Convention Center March 29 - 31, 2019

Discount Deadline Date: February 13, 2019

Company Name Email Phone Number **Booth Number**



Easy Ordering Tips:

- All prices include delivery, rental, and removal.
- Return your order by the discount deadline date to ensure availability. At show site colors and grades may not be available and substitutions might be necessary.
- Deadline to order is Wednesday, February 13, 2019.

Carpe	et .									
Calcula	te Sq. Ft. = Width	X Length		=	Tot	tal Sq.	Ft.			
Item Code	Description		Color Code	Discount (\$) Regula	ır (\$)	Sq. Ft.	Tax %		Total
5000	13 oz.Standard Carpet Custom-	Cut, Per Sq.Ft.		1	.30	1.80		4.5	\$	
Item Code	Description		Dis	scount (\$)	Regular (\$)	S	q. Ft.	Tax %		Total
☐ Yes Total Please Sign	and Sign: Return to Fax: (orm.	_	accepted Terms & authoriza	d GES Pay Conditions ation for G	ment P of Cor ES to r	der that I have Policy and GES ntract, including etain personal ny need for GES
	Authorized Name -	Please Print			Date	services at future events. Total Payment Enclosed				

Cancellation Policy: Custom Size Booth Carpet cancelled after being cut will be charge 100%. All carpet cancelled will be charged 50% of original price after February 13, 2019 and 100% of original price after installation.



Furniture and Accessories

Chairs



300050 - Chair, Plastic Contour, 300052 - Padded Chair Black





300053 - Padded Stool

Tables





Skirted Tables



3004 - Table 4', Skirted 4 Sides, 24" x 30" High



3006 - Table 6', Skirted 3 Sides, 24" x 30" High



3008 - Table 8', Skirted 3 Sides, 24" x 30" High

Table Skirt Colors



Beige (54)



Green (45)



Black (41)



Red (49)



Blue (42)



White (50)



Gray (40)

Colors may vary due to facility lighting, printing limitations and dye lot differences. Some items may not be available at all locations. See order form for details. Styles of items portrayed on this brochure may vary in some locations.



Furniture and Accessories

Accessories









300103 - Aluminum Easel

300106 - Literature Rack

300113 - Wastebasket

Colors may vary due to facility lighting, printing limitations and dye lot differences. Some items may not be available at all locations. See order form for details. Styles of items portrayed on this brochure may vary in some locations.



Furniture and Accessories Order Form

All orders are governed by the GES Payment Policy and GES Terms & Conditions of Contract as specified in this Exhibitor Services Manual.

First Hawaiian International Auto Show Hawaii Convention Center March 29 - 31, 2019 Discount Deadline Date: February 26, 2019

Company Name Email Phone Number Booth Number



Easy Ordering Tips:

- · All prices include delivery, rental and removal.
- Return your orders three (3) weeks before show move-in to ensure availability. At show site some items may not be available and substitutions might be necessary.
- Enjoy a fast and easy ordering experience online with Expresso: http://e.ges.com/022601382/BoothFurnishingsRental/esm

Furniture and Accessories

Skirt and Drape Color Options
(Gray will be provided if no color is indicated below)

(54) (41) (42) (40) (45) (49) (50)

	ırs

Item Code	Description	Discount (\$)	Regular (\$)	Qty	Tax %	Total
300050	Chair, Plastic Contour, Black	88.75	133.25		4.5	\$
300052	Padded Chair	59.00	88.25		4.5	\$
300053	Padded Stool	88.75	133.25		4.5	\$

Tables

Item Code	Description	Discount (\$)	Regular (\$)	Qty	Tax %	Total
300059	Table, Starbase, 30" Diameter x 40" High	203.50	305.25		4.5	\$
300058	Table, Starbase, 40" Diameter x 30" High	161.25	242.00		4.5	\$

Skirted Tables

Item Code	Description	Color Code	Discount (\$)	Regular (\$)	Qty	Tax %	Total
3004	Table 4', Skirted 4 Sides, 24" x 30" High		91.75	137.50		4.5	\$
3006	Table 6', Skirted 3 Sides, 24" x 30" High		86.50	130.00		4.5	\$
3008	Table 8', Skirted 3 Sides, 24" x 30" High		108.75	162.75		4.5	\$

Unskirted Tables

Item Code	Description	Discount (\$)	Regular (\$)	Qty	Tax %	Total
300400	Table 4', Unskirted, 24" x 30" High	64.00	96.00		4.5	\$
300600	Table 6', Unskirted, 24" x 30" High	76.00	113.75		4.5	\$
300800	Table 8', Unskirted, 24" x 30" High	86.50	130.00		4.5	\$

Skirted Counters

	Item Code	Description	Color Code	Discount (\$)	Regular (\$)	Qty	Tax %	Total
382	3014	Counter 4', Skirted 4 Sides, 24" x 42" High		96.50	145.00		4.5	\$
601	3016	Counter 6', Skirted 3 Sides, 24" x 42" High		117.00	175.50		4.5	\$
022	3018	Counter 8', Skirted 3 Sides, 24" x 42" High		126.00	189.00		4.5	\$
6	3017	Counter, Skirt 4th Side		39.00	58.25		4.5	\$
130,	L)	Select size: 6' Counter 8' Counter						
0		10						

Unskirted Counter

A-1 010919

	Item Code	Description	Discount (\$)	Regular (\$)	Qty	Tax %	Total
2	301400	Counter 4', Unskirted, 24" x 42" High	67.75	101.50		4.5	\$
<u>'</u>	301600	Counter 6', Unskirted, 24" x 42" High	82.00	122.75		4.5	\$
•	301800	Counter 8', Unskirted, 24" x 42" High	88.00	132.00		4.5	\$

Please

Authorized Signature

Authorized Name - Please Print

Sign

Furniture and Accessories Order Form

All orders are governed by the GES Payment Policy and GES Terms & Conditions of Contract as specified in this Exhibitor Services Manual.

Discount Deadline Date: February 26, 2019

I agree in placing this order that I have accepted GES Payment Policy and GES

Terms & Conditions of Contract, including

authorization for GES to retain personal information to better serve my need for GES services at future events.

\$

Total Payment

Enclosed

Company Name		Email		Phone Number		Booth Number		er
Risers								
tem Code	Description	Description			Regular (\$)	Qty	Tax %	Total
300193	Riser 4', Double Tier, 48"x8"x16" F	ligh		95.50	143.50		4.5	\$
300191	Riser 4', Single Tier, 48"x8"x8" Hig	h		81.00	121.50		4.5	\$
300194	Riser 6', Double Tier, 72"x8"x16" F	ligh		109.75	164.50		4.5	\$
300192	Riser 6', Single Tier, 72"x8"x8" Hig	h		95.50	143.50		4.5	\$
Custom	Booth Drape						•	
tem Code	Description		Color Code	Discount (\$)	Regular (\$)	Qty	Tax %	Total
3001	Drape, 3' High, Per Foot, 4' Minim	um		14.35	21.55		4.5	\$
3002	Drape, 8' High, Per Foot, 4' Minim	um		17.15	25.75		4.5	\$
Accesso	ories							
tem Code	Description			Discount (\$)	Regular (\$)	Qty	Tax %	Tota
300127	Aisle Stanchion, Tensa			64.50	96.50		4.5	\$
300123	Aisle Stanchion, without Chain			62.00	73.25		4.5	\$
300103	Aluminum Easel			53.50	80.25		4.5	\$
300106	Literature Rack		172.00	258.25		4.5	\$	
300113	Wastebasket	Wastebasket		21.30	32.00		4.5	\$

Date

Cancellation Policy: Items cancelled will be charged 50% of original price after move-in begins and 100% of original price after installation.



Digital File Preparation

All orders are governed by the GES Payment Policy and GES Terms & Conditions of Contract as specified in this Exhibitor Services Manual.

First Hawaiian International Auto Show

Hawaii Convention Center March 29 - 31, 2019

We are committed to partnering with you to provide comprehensive and effective graphic solutions for your event. The graphics print and production industry continuously evolves, and we want your graphics and images to look their absolute best. To ensure the highest quality output from your digital files, and to make file transfers as seamless as possible, please review and follow these guidelines when submitting artwork to GES. We also offer layout and design services for a fee. Please contact GES for details.



- Save money by providing your artwork/graphic files in the recommended formats.
- · Send your graphics early with client name, show name and booth number to avoid costly delays.
- · Do not copy graphics from web pages as they will be low resolution and not suitable for your exhibit/sign.

Graphics

- Avoid setting type in Photoshop instead use a vector-based program (such as Adobe Illustrator) for your type. If you do use vector smart objects, save the file as an.eps or .psd to retain vector properties.
- If you plan to add effects to your type (such as drop shadows or glows), follow these steps:
 - a. Import the Illustrator type into Photoshop
 - b. Add effects to the type
 - c. Separate the effects onto a layer
 - d. Delete the type layer
 - e. Assemble the type and photo in a vector program
- · Always provide logos in a vector format.
- If you have critical PMS colors to match, provide us with a layered Photoshop file to alow for color editing.
- Use gradients carefully and sparingly. Gradients often "band," and little
 can be done to correct the problem. Look at your high res file at 100% if
 you can see the banding, it WILL appear in the print. Adding 1 pt. of
 noise to the file may resolve the problem.

Suitable programs for images or logos:

- · Adobe Illustrator CC 2018 .ai, .pdf, .eps
- · Adobe InDesign CC 2018 .indd, .pdf
- · Adobe Photoshop CC 2018 .pdf, .tiff, .jpeg
- · Adobe Acrobat

Color

If your Vector artwork needs to be color specific, please set up your files using the Pantone color pallet. Some Pantone colors are more likely to be achieved than others, we will match all Pantone colors to the best possible interpretation. We do our best to match any physical printsample, however, the colors may deviate slightly due to the limitations within the print process.



If providing colors as CMYK, please set colors as spot. Spot Colors are colors that have been specifically labeled within design software so that RIP Stations can recognize them. Setting colors to "Spot" it enables the RIP Station to adjust the colors independently of the design software to maximize work flow.



Vector Artwork

For the best quality, create graphics in vector format (AI, EPS). Logos taken from websites are generally GIF files, and those are not acceptable as they will not print clearly. Artwork produced for contour cut decals, such as solid company logos or text, must be supplied in a vector format (AI or vector EPS). Artwork created in a pixel format (TIF, JPG) is not compatible with equipment.

preferred* AI/EPS (vector)




GIF, TIFF, JPEG (raster)



Bitmap/Raster Artwork

TIF, JPEG, PDF and PSD - These are the preferred file formats for raster images. Files should be supplied at 100dpi at full size, or they should scale to those dimensions. If the resolution is lower than 100dpi, images can look blurry or pixelated when printed. If there is a lot of small text in the raster image, the file can be provided at higher resolutions to ensure print quality. Files obtained from the internet (JPG, GIF, PNG) or artwork created in MS Office applications (Word, Excel, PowerPoint, etc.) are often not suitable for high quality output for large/grand sized graphics or signage.



Order graphics and upload artwork files directly online: https://e.ges.com/022601382/signs/esm

Make sure your file(s) are labeled with the exhibiting company's name, the show name and the booth number (e.g. ABC Company_SHOW_Booth 1234.zip)

Digital File Preparation

All orders are governed by the GES Payment Policy and GES Terms & Conditions of Contract as specified in this Exhibitor Services Manual.

First Hawaiian International Auto Show Hawaii Convention Center March 29 - 31, 2019

Text

Turn all fonts to outlines or convert to paths before sending the files. If you are using a program where this is not an option, YOU MUST INCLUDE ALL FONTS with your files. OTF (open type fonts) are preferred.

Editable Text



Outlined Text - preferred*




Final Print package should contain:

- · Consistent color pallets in all files (if providing colors as CMYK, please set colors as spot)
- · All fonts converted to outlines and/or the fonts used
- Embedded images and/or linked images
- Final art at 100ppi at 100% scale (or an accurate aspect ratio with supporting resolution) Mandatory ZIP or SIT compression

Allow for Frames & Finishing

Some graphics are held in frames. Place all type and critical images at least 1" from all edges to avoid being covered by frames.



For graphics that are held in railroad bases, please place all type and critical images at least 6" from the base to avoid being covered.





Graphics and Signage Order Form

All orders are governed by the GES Payment Policy and GES Terms & Conditions of Contract as specified in this Exhibitor Services Manual.

First Hawaiian International Auto Show Hawaii Convention Center March 29 - 31, 2019 Discount Deadline Date: February 26, 2019

Company Name Email Phone Number Booth Number

Order graphics and upload artwork files directly online: https://e.ges.com/022601382/signs/esm

Graphics and Signage

Item Code	Description	Discount (\$)	Regular (\$)	Qty	Tax %	Total
600534	22"W x 28"H Vertical Sign w/ Sign Holder, Double Sided	260.75	392.00		4.5	\$
600533	22"W x 28"H Vertical Sign w/ Sign Holder, Single Sided	202.00	303.50		4.5	\$
600535	72"W x 36"H Vinyl Banner (horizontal or vertical) w/ Silver Grommets, Single Sided 213.0		319.75		4.5	\$
600852	Freestanding 24"W x 84"H Vertical Ad Board w/ Cardboard Base, Double Sided	385.50	578.50		4.5	\$
600850	Freestanding 24"W x 84"H Vertical Ad Board w/ White Cardboard Base, Single Sided	237.00	355.75		4.5	\$
600853	Freestanding 38"W x 84"H Vertical Ad Board w/ White Cardboard Base, Double Sided	504.50	756.50		4.5	\$
600851	Freestanding 38"W x 84"H Vertical Ad Board w/ White Cardboard Base, Single Sided	357.00	536.00		4.5	\$
601099	Printed Cardboard Base for Freestanding Boards	23.25	35.00		4.5	\$

Total and Sign: Return to Fax: (866) 329-1437 • International Fax: (702) 263-1520

Please Sign

X

Authorized Signature

Authorized Name - Please Print

I agree in placing this order that I have accepted GES Payment Policy and GES Terms & Conditions of Contract, including authorization for GES to retain personal information to better serve my need for GES services at future events.

Total Payment Enclosed

Date

\$

1 102617



Standard Graphics

38" Ad Board



Freestanding 38"W x 84"H Vertical Ad Board w/ White 600851 Cardboard Base, Single Sided

600853 Freestanding 38"W x 84"H Vertical Ad Board w/ White Cardboard Base, Double Sided

> Includes cardboard base, graphic and delivery. Printed base available at additional cost.

24" Ad Board



Freestanding 24"W x 84"H Vertical Ad Board w/ White 600850 Cardboard Base, Single Sided

600852 Freestanding 24"W x 84"H Vertical Ad Board w/ Cardboard Base, Double Sided

> Includes cardboard base, graphic and delivery. Printed base available at additional cost.

22" x 28" with Sign Holder



6' x 3' Banner



22"W x 28"H Vertical Sign w/ Sign Holder, Single Sided

600534 22"W x 28"H Vertical Sign w/ Sign Holder, Double Sided

Includes sign holder rental, graphic and delivery.

600535 72"W x 36"H Vinyl Banner (horizontal or vertical) w/ Silver Grommets, Single Sided

> Banner is available horizontal or vertical. Includes silver grommets.



Material Handling/Drayage Information

All orders are governed by the GES Payment Policy and GES Terms & Conditions of Contract as specified in this Exhibitor Services Manual.

First Hawaiian International Auto Show Hawaii Convention Center March 29 - 31, 2019

Benefits of Advance Shipping to the GES Warehouse

- Storage of materials for up to 30 days prior to your show.
- Delivery of shipments to your booth by your published set-up time.
- Some convention centers and hotels do not have facilities for receiving or storing freight.
- · Saves valuable set-up time.

How to Ship in Advance to the GES Warehouse

- · Remove all old shipping and empty storage labels.
- · Fill out and attach enclosed Advance Shipping labels.
- Complete the enclosed Material Handling/Drayage Order Form.
- Remember to confirm receipt of your shipment prior to leaving for the show.
- All shipments must have a Bill of Lading or delivery slip showing the number of pieces, weight and type of merchandise.
- · Certified weight tickets must accompany all shipments.
- Take the time to ensure that your display and products are packed neatly and securely.
- Do not ship uncrated materials to warehouse.

How to Ship to Exhibit Site

- · Consign all domestic shipments c/o GES.
- Remove all old shipping and empty storage labels.
- Fill out and attach enclosed Direct Shipping labels.
- · Complete the enclosed Material Handling Information Sheet.
- All shipments must have a Bill of Lading or delivery slip showing the number of pieces, weight and type of merchandise.
- Certified weight tickets must accompany all shipments.
- Take the time to ensure that your display and products are packed neatly and securely.
- If you are shipping your carpet and/or lighting truss, make sure it is loaded last so it can be unloaded first.

Freight Carriers

Select a carrier with experience in handling exhibition materials. Make sure to give your carrier explicit information as to where and when to check in. Delivery and pick up times are often out of the range of normal delivery hours; make sure your carrier is committed to meeting your target dates and times. While making shipping plans to the show, also plan for the return shipment.

Tracking Shipments

Confirm your delivery date and time with your carrier, and have all pertinent shipping information in the hands of your representative at show site. You may also want to review the return of your goods at the end of the show. GES Logistics domestic shipments can be tracked online by going to:

www.ges.com/us/services/exhibition-transportation-tools.

Get an instant quote today at https://e.ges.com/022601382/logistics_Quote





Estimating Material Handling Charges

Handling charges are based on the weight of the freight. Shipments are billed by the hundred weight and rounded up to the nearest hundred. Minimum per shipment may apply, see enclosed Material Handling/Drayage Order Form for details. Please prepay all shipping charges - GES cannot accept or be responsible for collect shipments. Crated and uncrated shipments must be separated and clearly identified on separate Bills of Lading with separate weight tickets; otherwise, GES will invoice the entire load at the uncrated rate.

- Crated Material that is skidded, or is in any type of shipping container that can be unloaded at the dock with no additional handling required.
- Uncrated Material that is shipped loose or pad-wrapped, and/or unskidded machinery without proper lifting bars or hooks.
- Special Handling Defined as shipments that are loaded by cubic space and/or packed in such a manner as to require special handling, such as ground loading, side door loading, constricted space loading and designated piece loading or stacked shipments. Also included are mixed shipments and shipments without proper delivery receipts.
- Overtime Surcharges Shows that move-in or move-out on weekends or after 4:30 PM during the weekday may be subject to additional overtime surcharges. See enclosed Material Handling/Drayage Order Form for details.

Late Surcharges - May be charged an additional overtime surcharge

- If advance freight is received before or after the published deadline date for shipments to arrive at the warehouse. See enclosed Material Handling/Drayage Order Form for details.
- Freight shipments sent to the show after it has opened.
- Freight shipments that are received at show site that do not meet their published date and time.
- Shipment Surcharges A surcharge will be incurred per shipment for those that are received with incomplete
 information on shipping labels identifying company name and booth number and/or shipments that are left on the show
 floor at the end of the show with no labels and no Bill of Lading turned in.

Machinery Labor and Equipment

Labor and equipment for uncrating, unskidding, positioning, leveling, dismantling, recrating, and reskidding machinery and/or equipment must be ordered separately. Place your order for this labor using the Forklift Labor Order Form. If your material requires specialized rigging equipment, please notify us promptly so that we can make arrangements. When possible, supply your own rigging equipment with shipments and pre-rig your material.

Storing Empty Containers

Properly labeled empty shipping cartons will be picked up, stored and returned after the show. Labels are available at the GES Servicenter[®] or from your GES Service Executive and are for empty storage only. Depending on the size of the show, it can take from two to twelve hours to return empty crates. Do not store any items in crates marked "empty." GES has no liability for damage to crates or items sent to empty storage in crates.

Outgoing Shipments

An OMHF (Outbound Material Handling Form / Bill of Lading) must accompany all outgoing shipments. Shipping information, outbound forms and labels will be available at the GES Servicenter[®]. Exhibitors selecting non-official carriers will need to make their own arrangements for pickup. Make sure that someone from your company will be on-site to oversee the outbound shipment of your display and product.

Measure of Damage

- Liability GES is liable for loss or damage to your goods only if the loss or damage is caused by GES negligence.
- Sole Relief If found liable for any loss, GES' sole and exclusive maximum liability for loss or damage to Customer's goods is limited to \$.50 (USD) per pound with a maximum liability of \$100 (USD) per container, or \$1,500.00 (USD) per shipment, whichever is less.

Insurance

All of your goods should be insured by your own insurance policy. Although we do our best to handle your goods as our own, there are many variables in shipping and handling that can affect your exhibit and products. GES has published GES Terms and Conditions of Contract that are in this exhibitor service manual. Please read them carefully. It is recommended that your goods be insured.

Work Zone

Customer acknowledges that the show site and surrounding areas are active work zones. Customer, its agents, employees and representatives are present at their own risk.



Important Freight Guidelines for Hawaii

All orders are governed by the GES Payment Policy and GES Terms & Conditions of Contract as specified in this Exhibitor Services Manual.

First Hawaiian International Auto Show Hawaii Convention Center March 29 - 31, 2019

Important Freight Guidelines for First Hawaiian International Auto Show

 GES California warehouse: Your shipments for Hawaii should be received at the GES warehouse in Cypress, California for round trip Ocean Shipping for First Hawaiian International Auto Show as follows:

Beginning: Monday, February 11, 2019
No later than: Tuesday, March 12, 2019

- 2. Shipments received at the GES warehouse in Cypress, California include the following:
- · Receiving and storage for up to 30 days prior to shipping to Hawaii
- · Loading into ocean containers and shipping to Honolulu including all ocean carrier fuel surcharges
- Receiving and unloading at the wharfs in Honolulu, including all wharf fees
- · Delivery to the Hawaii Facility and placement in your booth
- · Storage of empty containers and return of containers to your booth
- · Reloading onto containers and return shipping to the Cypress, California warehouse
- Boxes or envelopes received under 200 lbs will be charged minimum weight

Do Not Send Frozen Or Refrigerated Foods to the Cypress Warehouse

Note: GES Logistics can provide complete door to door shipping, eliminating your having to make arrangements for a carrier to pick up your materials in California. Contact GES Logistics at 1.888.454.4437 for information regarding your shipments to/from the GES California warehouse.

Oversized freight crates higher than 8 feet will be laid on their side due to container size restrictions. GES will not be liable for any damage to booth properties due to this situation. Please refer to oversize freight rates on Material Handling/Drayage Order Form.

 Direct to Hawaii Makepono Street Warehouse: Your shipments of Exhibit Property or Dry Goods for Hawaii should be received at the Hawaii Makepono Street warehouse in Honolulu, HI as follows.

Beginning: Wednesday, March 13, 2019
No later than: Friday, March 22, 2019

- 4. Direct to Hawaii warehouse includes:
- Receiving freight from delivering carrier
- · Loading on transport, delivery to convention site and placement in your booth
- · Storage of empty container/return at show close
- · Loading out from show site on your designated carrier

Note: UPS and FedEx overnight shipments require two days to be received from the mainland in Hawaii. You must specify Saturday delivery and should receive a confirmation number to insure Saturday delivery.

5. Direct to Dock at the Hawaii Convention Center

Beginning: Wednesday, March 27, 2019 8:00 AM - No later than: Wednesday, March 27, 2019 5:00 PM

- Direct to Hawaii Convention Center includes:
- · Receiving freight from delivering carrier
- Delivery and placement in your booth
- Storage of empty container/return at show close
- Loading out from show site on your designated carrier
- Frozen or Refrigerated Goods must be labeled properly

Note: The Hawaii Convention Center will not accept mis-delivered shipments. Please make sure your carrier can deliver on the specified date including Saturday/Sunday load-outs.

7. Dismantling and Move Out Schedule:

Sunday, March 31, 2019 7:00 PM - 11:00 PM Vehicles must be removed by 9:30pm



Monday, April 1, 2019 8:00 AM - 2:00 PM Carriers must be checked in by 11:00am

Return of empty crates and containers:

GES Bill of Lading (BOL) forms must be turned in at least one hour before move out ends on Sunday, March 31, 2019. If you have shipped directly to Hawaii Convention Center, your selected carrier must check in at least one hour before the ending time for load out on Sunday, March 31, 2019.

Note: Prior to your departure, you must confirm that all proper paperwork for your return shipment has been completed and turned in at the GES Servicenter. A GES Bill of Lading (BOL) can be obtained on site.

If you have shipped inbound through the GES California warehouse, you do not need to make any direct arrangements for ocean transport back to the GES warehouse in California. You simply indicate on your GES Bill of Lading (BOL) that you are ocean shipping back through GES and include the FINAL destination of your shipment on the Mainland. Final disposition of your shipment will be made from the GES warehouse in Cypress, California. If you are using a carrier other than GES Logistics for the return from the GES California warehouse, you must indicate the carrier name that will be picking up. (see pick up schedule below)

- 8. Disposition from the GES Cypress, California warehouse:
- If you have selected GES Logistics as your carrier, you need to make no further arrangements for disposition of your freight from the Cypress,
 California warehouse to the final destination on the mainland. Once the ocean containers are unloaded, GES Logistics will automatically load and
 dispatch your freight to its final destination.
- If you have selected a different carrier, you must designate that carrier on your GES Bill of Lading (BOL). They must be instructed to pick up the shipment from the Cypress warehouse from April 16, 2019 April 22, 2019, between the hours of 8:00 AM 3:30 PM. After this date, GES will automatically ship your materials to their final destination via an available carrier. GES will not be liable for any additional costs incurred if your designated carrier fails to pick up by 3:30 PM on April 22, 2019.
- 9. Avoid Unnecessary Costs:
- Don't miss deadlines. Ship directly to the GES Cypress, California warehouse by Tuesday, March 12, 2019.
- Complete all necessary paperwork at show site. GES representatives are available to assist you. Don't leave without knowing the proper disposition of your freight. Re-routing as a result of incorrect or no paperwork is an unnecessary and costly expense.
- Your Responsibility: If you have opted to ship directly to Hawaii, either the warehouse or directly to show site, do not leave until you have confirmed your carrier's pick up schedule.
- If you are using a carrier on the mainland other than GES Logistics, follow up to make sure they are scheduled to pick up your shipment by the above deadline date.

To discuss your various shipping options, contact GES Logistics at 1.888.454.4437



All orders are governed by the GES Payment Policy and GES Terms & Conditions of Contract as specified in this Exhibitor Services Manual.

First Hawaiian International Auto Show Hawaii Convention Center March 29 - 31, 2019

Discount Deadline Date: February 26, 2019

Company Name

Phone Number

Booth Number



Easy Ordering Tips:

- Material Handling is the unloading and delivery of exhibit freight to the exhibitor's booth on the show floor. Material handling charges will be invoiced to you at show site for any freight unloaded and delivered. Use this form to plan, estimate costs and pre-order this service.
- Crated Material is skidded, or is in any type of shipping container that can be unloaded at the dock with no additional handling required.
- Special Handling is defined as shipments that are loaded by cubic space and/or packed in such a manner as to require special handling, such as ground loading, side door loading, constricted space loading and designated piece loading or stacked shipments. Also included are mixed shipments and shipments without proper delivery receipts.
- Uncrated Material is shipped loose or pad-wrapped, and/or unskidded machinery without proper lifting bars or hooks. The advance receiving warehouse cannot receive uncrated shipments.

Step 1. Review Freight Material Handling Rates and Information

Advance Shipment to CA Warehouse (200 lbs. minimum per shipment)

Advance Shipments to Warehouse: Advance Shipment to LA Warehouse: *Boxes and envelopes received under 200 pounds will be charged as minimum weight. Price includes: unloading crated freight (the warehouse cannot receive uncrated shipments): storing at warehouse for up to 30 days (any materials stored beyond 30 days will incur additional cost applied to your invoice); round-trip ocean shipping from GES Warehouse LA to Hawaii Convention Center, Hawaii Convention Center drayage; removal, storage and return of empties; loading onto outbound carrier from GES Warehouse LA to your final destination.

Crated

Special Handling

Advance Shipments to Warehouse Dates:

Rate

CWT

022601382

013019

R-2 012819 Cstm

\$172.75 cwt \$209.51 cwt

Mon, Feb 11, 2019: Advance shipments may begin arriving at warehouse.

Tue, Mar 12, 2019: Last day for shipments to arrive at

warehouse.

Transportation Fuel Surcharge: \$8.25 cwt additional

Advance Shipment to HI Warehouse or Direct Shipment to Show Site (200 lbs. minimum per shipment)

Special Handling Uncrated

Rate

\$64.25 cwt \$187.50 cwt

\$126.75 cwt

Direct Shipments to Show site Dates:

Wed, Mar 27, 2019: Direct shipments may begin arriving at

exhibit site after 8:00 AM.

Wed, Mar 27, 2019: Last day for shipments to arrive at exhibit

site by 5:00 PM.

Transportation Fuel Surcharge: A 5% per shipment surcharge will apply to all Advance Hawaii Warehouse freight shipments.

Advance Dates to Hawaii Warehouse:

Wed, Mar 13, 2019: Advance shipments may begin arriving at Hawaii warehouse.

Fri, Mar 22, 2019: Last day for shipments to arrive at Hawaii warehouse.

Small Package

Cartons and envelopes received without documentation will be delivered without guarantee of piece count or condition. Maximum weight is 50 lbs. for the first shipment, per delivery. This includes UPS and Federal Express shipments. All shipments received via air carrier that do not fall under the small package category may be subject to special handling charges. First shipment of small packages will be charged \$52.00. Each additional package will be charged \$37.00.

Material Handling/Drayage Order Form

All orders are governed by the GES Payment Policy and GES Terms & Conditions of Contract as specified in this Exhibitor Services Manual.

Company Name		Email		Phone Number	
Step 2. Estima	te Order				
Small Packages					
Siliali Packages					
1_ 1st Small	Package Shipment x	\$52.00 =	Total	_	+4.5% Tax
# of addition	al packages (each) x	\$37.00 =	Total	-	+4.5% Tax
Material Handling	Dravago				
Material Handling/					
	shipment.). We understar	only; round up to the next nd that your calculation is o			s. over the previous 100 mark. m the actual weight.
pounds	s of freight ÷ 100 =	Total CWT x	Rate =		Total
•	•				
Shipment Will Be Sent	То:				
☐ HI Warehou	use CA Warehouse				
Total Number of Pieces:					
72" W x 72" H or smaller over 252 cubic feet will	ance rates apply to crate r. Crate sizes over 84" L x be considered oversized to will be considered overst \$235 CWT.	72" W x 72" H or freight. Any crate			
Total and Sign	Peturn to Fav: (866) 32	9-1437 • International Fax:	(702) 263-1520		
Please	X	5-1407 International Lax.	(102) 200-1020	l ag	ree in placing this order that I have
Sign					pted GES Payment Policy and GES s & Conditions of Contract, including
	Authorized Signature			auth	orization for GES to retain personal ation to better serve my need for GES
	Authorized Name - Please F	Print	Date		services at future events. I Payment osed \$

Surcharges

Late/Early to Warehouse Shipment Surcharges:

A 25%

Measure of Damage:

If found liable for any loss, GES' sole and exclusive maximum liability for loss or damage to Customer's goods is limited to \$.50 (USD) per pound with a maximum liability of \$100 (USD) per container, or \$1,500.00 (USD) per shipment, whichever is less.

Certified Weight Tickets Are Required For All Shipments:

Drivers with inbound shipments must check in at the GES warehouse or exhibit site by 2:00 PM to be guaranteed same day unloading. Warehouse receiving hours are Monday - Friday, 8:00 AM - 3:30 PM; Closed 12:00 PM - 1:00 PM and Holidays.



What is "Special" Handling?

Special Handling applies to shipments that are loaded in such a manner as to require additional labor and handling to unload or load out. An additional fee beyond the standard crated rate will apply.

Special Handling Includes:

Ground Loading

- Vehicles that are not dock height, preventing the use of loading docks.
- When docks are not readily available.
- · When convention facility has no dock space

Side Door Loading

 Shipments tendered for delivery in such a manner as to prevent access from the rear of the trailer.

Constricted Space Loading

 Freight loaded "high and tight" or down one side as to make shipments not readily available.

Designated Piece Loading

 When a trailer must be loaded in a particular sequence to ensure fit.

Stacked, Cubed-out, or Loose Shipments

- Shipments loaded in such a manner requiring items to be removed to ground level for delivery to booth.
- Items that would need to be unstacked/stacked, unstrapped/strapped, or loadbars to be removed/ installed during the unload or load out process.

Multiple Shipments

 Shipments that are loaded mixed on the truck, failing to maintain shipment integrity and/or have multiple delivery areas.

Mixed Shipments

 Pieces for separate shipments that are loaded mixed throughout the delivery vehicle, or shipments of crated and uncrated goods where the percentage of uncrated is minimal and does not warrant full uncrated rate for shipment.

Improper Delivery Receipts

Shipments that arrive without individual Bill of Lading.
 Possible examples might include: UPS, FedEx, company trucks, privately-owned vehicles.

Uncrated Shipments

 Material that is shipped loose or pad-wrapped, and/or unskidded machinery without proper lifting bars or hooks.

Special Handling Examples:



Side Door Loading

Constricted Space Loading



Stacked Shipments

Uncrated Shipment



Multiple Shipments

ADVANCE SHIPMENT

EXHIBITION FREIGHT

TO:

Full Exhibiting Company Name at Show

First Hawaiian International Auto Show

Name of Exhibition

022601382

BOOTH NUMBER

C/O GES
5560 Katella Ave
Cypress, CA 90630 USA

Shipment Should Arrive on or Between:
Monday, Feb 11, 2019 - Tuesday, March 12, 2019

Certified Weight Tickets are required for all Shipments. Drivers must check in by 2:00 PM to be guaranteed same day unloading. Warehouse receiving hours are Monday - Friday, 8:00 AM - 3:30 PM; Closed 12:00 PM - 1:00 PM & Holidays.

Carrier		
Number	of	pieces





FROM:

ADVANCE SHIPMENT

TO:

Full Exhibiting Company Name at Show

First Hawaiian International Auto Show

Name of Exhibition

022601382

BOOTH NUMBER

C/O GES

5560 Katella Ave Cypress, CA 90630 USA

Shipment Should Arrive on or Between: Monday, Feb 11, 2019 - Tuesday, March 12, 2019

Certified Weight Tickets **are required for all Shipments**. Drivers must check in by 2:00 PM to be guaranteed same day unloading. Warehouse receiving hours are Monday - Friday, 8:00 AM - 3:30 PM; Closed 12:00 PM - 1:00 PM & Holidays.

rrier

Number

f pie





FROM:

ADVANCE TO HAWAII WAREHOUSE SHIPMENT

TO:

Full Exhibiting Company Name at Show

First Hawaiian International Auto Show

Name of Exhibition

022601382

BOOTH NUMBER

C/O GES
c/o ICS
1004 Makepono Street
Honolulu, HI 96819 USA

Shipment Should Arrive on or Between: Wednesday, Mar 13, 2019 - Friday, Mar 22, 2019

Certified Weight Tickets are required for all Shipments. Drivers must check in by 2:00 PM to be guaranteed same day unloading. Warehouse receiving hours are Monday - Friday, 8:00 AM - 3:30 PM; Closed 12:00 PM - 1:00 PM & Holidays.

Carrier _____ of piece:





FROM:

ADVANCE TO HAWAII WAREHOUSE SHIPMENT

TO:

Full Exhibiting Company Name at Show

First Hawaiian International Auto Show

Name of Exhibition

022601382

BOOTH NUMBER

C/O GES

c/o ICS 1004 Makepono Street Honolulu, HI 96819 USA

Shipment Should Arrive on or Between: Wednesday, Mar 13, 2019 - Friday, Mar 22, 2019

Certified Weight Tickets **are required for all Shipments.** Drivers must check in by 2:00 PM to be guaranteed same day unloading. Warehouse receiving hours are Monday - Friday, 8:00 AM - 3:30 PM; Closed 12:00 PM - 1:00 PM & Holidays.

Carrier		PL CEC S	obal
Number	of		perience reialists



Request for Pre-Printed Outbound Material Handling Release/Labels

All orders are governed by the GES Payment Policy and GES Terms & Conditions of Contract as specified in this Exhibitor Services Manual.

First Hawaiian International Auto Show Hawaii Convention Center March 29 - 31, 2019

Form Deadline Date: February 26, 2019



Form Tips:

- This form is used to gather your shipping information for the destination of your freight after the show closes. This document is not a Bill of Lading (BOL).
- Save time checking out by completing this form for pre-printed outbound Material Handling documents and outbound address labels.
- In order to provide this service, please submit this form by February 26, 2019.
- Want an easier way? Submit your information online: https://e.ges.com/022601382/prePrint/esm

Step 1. Tell us the location of materials for pickup (show site address).

Company/Consignee	Carrier	Attention		
1801 Kalakaua Ave	Honolulu	HI	96815	USA
Street Address	City	State	Zip/Postal Code	Country
Phone	Fax		Booth Number	
Step 2. Tell us the location wh	nere freight should be sent	t.		
Shipping Destination 1:				
Number of Labels Needed:				
Company/Consignee	Attention			
Street Address	City	State	Zip/Postal Code	Country
Phone	Fax		Booth Number	
Shipping Destination 2:				
Number of Labels Needed:				
Company/Consignee	Attention			
Street Address	City	State	Zip/Postal Code	Country
Phone			Booth Number	

013019 GES does not accept responsibility for any exhibitor property left on the show floor unattended at any time for any reason.

Measure of Damage: If found liable for any loss, GES' sole and exclusive maximum liability for loss or damage to Customer's Goods is limited to \$.50 (USD) per pound with a maximum liability of \$100.00 (USD) per container, or \$1,500.00 (USD) per shipment, whichever is less.

Review and Return: Return to Fax: (866) 329-1437 • International Fax: (702) 263-1520

without paperwork turned in will be returned to GES Warehouse or forced onto another carrier at Exhibitor's expense.





Freight Service Questionnaire

All orders are governed by the GES Payment Policy and GES Terms & Conditions of Contract as specified in this Exhibitor Services Manual.

First Hawaiian International Auto Show Hawaii Convention Center March 29 - 31, 2019 Form Deadline Date: February 26, 2019

Company Name

Fmail

Phone Number

Booth Number



Required Information For Exhibitors with Freight Shipments:

- · This form should be returned by all exhibitors shipping freight.
- By returning this form we can better plan and prepare for incoming freight.
- Want an easier way? Fill out this information online and submit: http://e.ges.com/022601382/freightQuestionnaire/esm

1.	Estimate total number of pieces being shipped:	6.	What is the minimum number of days to set your display?
	Crated Uncrated Machinery Total	7.	What is the weight of the single heaviest piece that must be lifted?
2.	Indicate total number of trucks in each category that you will use:	8.	What is the total weight of your exhibit or equipment being shipped?
	Van Line Common Carrier Flatbed		lbs.
	Co. Truck Overseas Container	9.	Is there any special handling equipment required to unload your exhibit materials, i.e. extended forklift blades, special slings, lifting bars, etc.?
3	List carrier name(s):		
4.	If using a Customs Broker, please print name:		It is the responsibility of the exhibitor to provide proper
	Phone Number:		special handling instructions, and to ensure goods are packaged appropriately for shipment and movement by heavy equipment. Failure to provide special handling instructions will result in the elimination of any liability for loss or damage by GES.
5.	Print the name of person in charge of your move-in:	Dir 1.	rect Shipments Only What date and time are you scheduling your shipment(s) to arrive on-site?
	Phone Number:		

Review and Return: Return to Fax: (866) 329-1437 • International Fax: (702) 263-1520



013019 022601382

Installation and Dismantling Order Form

All orders are governed by the GES Payment Policy and GES Terms & Conditions of Contract as specified in this Exhibitor Services Manual.

First Hawaiian International Auto Show Hawaii Convention Center March 29 - 31, 2019 Discount Deadline Date: February 26, 2019

Company Name Email Phone Number Booth Number

Show Site Contact Show Site Email Show Site Phone Number



Easy Ordering Tips:

- Please complete this form for all display labor needed. To determine if you need display labor, please read the show site work rules carefully.
- Exhibitor may set up exhibit display if one person can accomplish the task in less than one (1) hour without the use of tools.
- Exhibitor may unpack and place merchandise.
- · Don't forget to order labor for Move In and Move Out.
- Straight Time (ST): Monday through Friday from 8:00 AM to 4:30 PM.
- Overtime (OT): All other times Monday through Friday. All day Saturday, Sunday & Holidays.

Step 1. Order Labor

Item Code	Description	Discount (\$)	Regular (\$)	Show Site (\$)	# Workers	X # Hours	Tax %	=	Total
705000	Install & Dismantle, ST Move In	80.25	99.00	117.50			4.5	\$	
705000	Install & Dismantle, ST Move Out	80.25	99.00	117.50			4.5	\$	
705000	Install & Dismantle, OT Move In	129.75	160.75	191.50			4.5	\$	
705000	Install & Dismantle, OT Move Out	129.75	160.75	191.50			4.5	\$	

Hate math? Let Expresso calculate your rates: https://e.ges.com/022601382/labor/esm

Step 2. Please Indicate Service



What is GES Supervision? An exhibitor chooses GES Supervised when they do not want to be present when the work is completed. On most shows and services, there is a minimum surcharge for the professional supervision. Remember, when an exhibitor chooses this option, they do not need to schedule a date and time for services to be completed.

Option 1 (A 25% (\$50.00 minimum) surcharge will be added)

O GES Supervised (OK to proceed without exhibitor.)

Please complete Key Information form:

https://e.ges.com/022601382/laborchecklist/esm

GES will supervise labor to:

- Unpack and install display before Exhibitor arrival at show site.
- · Dismantle and pack the display after show closing.

- Subject to terms and conditions of all GES policies, including terms and conditions of contract, including but not limited to subparagraph VII, b., Labor.
- A 25% (\$50.00 minimum) surcharge will be added to the labor rates above for this professional supervision.

Location of Booth/Dimension of Booth: Use the Booth Layout Form to represent your booth, indicate from each boundary how you would like your booth placed.

Installation and Dismantling Order Form

All orders are governed by the GES Payment Policy and GES Terms & Conditions of Contract as specified in this Exhibitor Services Manual.

Company Name Email Phone Number Booth Number



What is Exhibitor Supervision? An exhibitor chooses Exhibitor Supervised so they are able to instruct the laborer. The exhibitor is required to be in the booth and there are no supervision fees. Scheduling a date and time is necessary for this choice.

Option 2

- O Exhibitor Supervised
 - · Indicate workers needed for installation and dismantling.
 - GES assumes no liability for loss, damage or bodily injury arising out of the installation and/or dismantling of Exhibitor's property by GES provided union labor. Exhibitor assumes the responsibility and any liability arising therefrom, for the work performed by union labor under Exhibitor's supervision. Exhibitors must stay clear during movement of freight.

Please estimate the number of workers and hours per worker needed for installation. Invoice will be calculated according to actual hours worked, relative to the original estimate and based upon the date received. Additional labor required will be calculated and invoiced at the show site rate.

Move In

	Schedule Dates	Schedule Start Time	Schedule End Time	Number of Workers
MI	M/DD/YR	AM PM	AM PM	
MI	M/DD/YR	AM PM	AM PM	
MI	M/DD/YR	AM PM	AM PM	

Move Out

Schedule Dates	Schedule Start Time	Schedule End Time	Number of Workers
MM/DD/YR	AM PM	AM PM	
MM/DD/YR	AM PM	AM PM	
MM/DD/YR	AM PM	AM PM	

Important Information

Starting time can be guaranteed only when labor is requested for the start of the working day. All exhibit labor scheduled at the start of the working day will be dispatched to booth space. For all other starting times, check in at the labor desk one-half (½) hour before time requested. Labor cancelled without a 24 hour notice shall be charged a one (1) hour cancellation fee per worker. If Exhibitor fails to use the workers at the time confirmed, a one (1) hour "No-Show" charge per worker will apply.

The minimum charge for labor is one (1) hour per worker. Labor thereafter is charged in half (½) hour increments. Gratuities in any form, including cash, gifts, or labor hours for work not actually performed are prohibited by GES. GES requires the highest standards of integrity from all employees. Please call our confidential Always Honest hotline at (866) 225-8230 to report fraudulent or unethical behavior. All rates are subject to change if necessitated by increased labor and material costs.

Total and Sign: Return to Fax: (866) 329-1437 • Internationa	Fax:	(702)) 263-1520
--	------	-------	------------

Please Sign	x	
3	Authorized Signature	
	Authorized Name - Please Print	Date

I agree in placing this order that I have accepted GES Payment Policy and GES Terms & Conditions of Contract, including authorization for GES to retain personal information to better serve my need for GES services at future events.

Total Payment Enclosed *γ*ΕΠΙ3.



L-1 010919



All orders are governed by the GES Payment Policy and GES Terms & Conditions of Contract as specified in this Exhibitor Services Manual.

First Hawaiian International Auto Show Hawaii Convention Center March 29 - 31, 2019

Discount Deadline Date: February 26, 2019

Company Name	Email	Phone Number	Booth Number
Show Site Contact	Show Site Email	Show Site Phone Number	



Easy Ordering Tips:

- In-booth forklift and labor may be required to assemble displays or when uncrating, positioning, and reskidding equipment and machinery.
- A forklift is required for moving equipment and materials weighing 200 pounds or more.
- If you require a forklift, a crew will be assigned consisting of a forklift with an operator.
- Don't forget to order labor for Move In and Move Out.
- Straight Time (ST): Monday through Friday from 8:00 AM to 4:30 PM.
- Overtime (OT): All other times Monday through Friday. All day Saturday, Sunday & Holidays.

Step 1. Order Labor

Forklift with Operator, Per Hour

Item Code	Description	Discount (\$)	Regular (\$)	Show Site (\$)	# Crews	X # Hours	Tax %	=	Total
705200	5,000#, ST Move In	121.50	148.75	177.25			4.5	\$	
705200	5,000#, ST Move Out	121.50	148.75	177.25			4.5	\$	
705200	5,000#, OT Move In	171.00	210.75	251.25			4.5	\$	
705200	5,000#, OT Move Out	171.00	210.75	251.25			4.5	\$	

Additional Worker, Freight, Per Hour

Item Code	Description	Discount (\$)	Regular (\$)	Show Site (\$)	# Crews	X # Hours	Tax %	=	Total
705030	Freight, ST Move In	80.25	99.00	117.50			4.5	\$	
705030	Freight, ST Move Out	80.25	99.00	117.50			4.5	\$	
705030	Freight, OT Move In	129.75	160.75	191.50			4.5	\$	
705030	Freight, OT Move Out	129.75	160.75	191.50			4.5	\$	

Hate math? Let Expresso calculate your rates: https://e.ges.com/022601382/labor/esm

Step 2. Labor Information



What is Exhibitor Supervision? An exhibitor chooses Exhibitor Supervised so they are able to instruct the laborer. The exhibitor is required to be in the booth and there are no supervision fees. Scheduling a date and time is necessary for this choice.

\bigcirc	Exhibitor	Supervised	(Do	Not	Procee	ed,
		:	_			

Exhibitor will supervise.

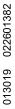
- Indicate workers needed for installation and dismantling.
- GES assumes no liability for loss, damage or bodily injury arising out of the installation and/or dismantling of Exhibitor's property by GES provided union labor. Exhibitor assumes the responsibility and any liability arising therefrom, for the work performed by union labor under Exhibitor's supervision. Exhibitors must stay clear during movement of freight.

GES is responsible	- 44	£ _ 11	4 / - '	\ _£l
Cata is responsible	a ior ine	TOHOWING	IVDEIS	I OT WOLK:

- Uncrating Unskidding Positioning Dismantling
- Reskidding

Leveling

Additional labor will be assigned if necessary.







Recrating

Forklift Order Form

All orders are governed by the GES Payment Policy and GES Terms & Conditions of Contract as specified in this Exhibitor Services Manual.

Company Name Email Phone Number Booth Number

Step 3. Schedule In Booth Forklift Labor

Starting time can be guaranteed only when labor is requested for the start of the working day. All exhibit labor scheduled at the start of the working day will be dispatched to booth space. Confirm labor and forklifts by 2:30 PM the day before date requested. Please have a representative pick up the crew at the labor desk and supervise the work to be done. Upon completion, the Exhibitor's representative will return the crew to the labor desk and approve the work order. Equipment and labor cancelled without a 24 hour notice shall be charged a one (1) hour cancellation fee per worker and forklift. If Exhibitor fails to use the workers and equipment at the time confirmed, a one (1) hour cancellation fee per worker and forklift will apply.

The minimum charge for labor is one (1) hour per worker and equipment. Labor thereafter is charged in half (½) hour increments per worker and equipment. Gratuities in any form, including cash, gifts, or labor hours for work not actually performed are prohibited by GES. GES requires the highest standards of integrity from all employees. Please call our confidential Always Honest hotline at 866.225.8230 to report fraudulent or unethical behavior. All rates are subject to change if necessitated by increased labor and material costs.

Please estimate the number of workers and hours per worker needed for installation. Invoice will be calculated according to actual hours worked, relative to the original estimate and based upon the date received. Additional labor required will be calculated and invoiced at the show site rate.

Move In

Schedule Dates	Schedule Start Time	Schedule End Time	Number of Lifts/Workers
MM/DD/YR	AM PM	AM PM	
MM/DD/YR	AM PM	AM PM	

Schedule Dates	Schedule Start Time	Schedule End Time	Number of Lifts/Workers
MM/DD/YR	AM PM	AM PM	
MM/DD/YR	AM PM	AM PM	

Move Out

Schedule Dates	Schedule Start Time	Schedule End Time	Number of Lifts/Workers
MM/DD/YR	AM PM	AM PM	
MM/DD/YR	AM PM	AM PM	

Schedule Dates	Schedule Start Time	Schedule End Time	Number of Lifts/Workers
MM/DD/YR	AM PM	AM PM	
MM/DD/YR	AM PM	AM PM	

Total and Sign: Return to Fax: (866) 329-1437 • International Fax: (702) 263-1520

Please
Sign

X

Authorized Signature

Authorized Name - Please Print

Date

I agree in placing this order that I have accepted GES Payment Policy and GES Terms & Conditions of Contract, including authorization for GES to retain personal information to better serve my need for GES services at future events.

Total Payment Enclosed svents



Hanging Sign / Truss Labor Information

All orders are governed by the GES Payment Policy and GES Terms & Conditions of Contract as specified in this Exhibitor Services Manual.

First Hawaiian International Auto Show Hawaii Convention Center March 29 - 31, 2019

Please complete and return the Hanging Sign / Truss Labor Order Form by February 26, 2019.

By sending us this information in advance you will help us assure your sign is properly assembled and installed.

Hanging Signs:

GES is responsible for assembly, installation, and removal of all hanging signs.

- All signs must be designed to comply with Show Organizer rules and regulations and facility limitations.
- Make sure all signs, with the exception of cloth banners and signs under 100 lbs., have structurally engineered rigging points as well as blueprints displaying a current structural engineer's stamp.
- If your sign requires electricity, make sure it is in working order and in accordance with the National Electric Code.
- · Include show site Exhibitor contact information with the order.
- Include engineer-stamped drawings with hanging instructions as well as a set of assembly instructions (placement/ orientation) with the order. GES accepts no liability for any work completed without such instructions, when required. Work is done at Exhibitor's risk and Exhibitor shall indemnify and defend GES and Show Organizer from any claims arising out of or related to the installation or dismantle of any sign without approved drawings.

Truss and Hoists:

GES is responsible for assembly, installation, and removal of all truss.

- · All truss must be designed to comply with Show Organizer rules and regulations as well as facility limitations.
- All truss must be from a recognized manufacturer. Manufacturer load specifications for your truss must be at show site prior to rigging.
- Climbing on truss is strictly prohibited.
- All lamps and fixtures to be attached to truss must be in good working order and in compliance with the National Electric Code.
- All hoists must be from a recognized manufacturer and must be in good working order.
- Hoist maintenance records should be available for inspection by GES.



013019 022601382

Hanging Sign / Truss Labor Order Form

All orders are governed by the GES Payment Policy and GES Terms & Conditions of Contract as specified in this Exhibitor Services Manual.

First Hawaiian International Auto Show Hawaii Convention Center March 29 - 31, 2019 Discount Deadline Date: February 26, 2019

Company Name	Email	Phone Number	Booth Number
Show Site Contact	Show Site Email	Show Site Phone Number	



Easy Ordering Tips:

- A crew will be assigned consisting of a lift with two riggers for aerial work.
- Don't forget to order labor for Move In and Move Out.
- Straight Time (ST): Monday through Friday from 8:00 AM to 4:30 PM.
- Overtime (OT): All other times Monday through Friday. All day Saturday, Sunday & Holidays.

Step 1. Order Labor

Lift with Crew, Per Hour

Item Code	Description	Discount (\$)	Regular (\$)	Show Site (\$)	# Crews	# Hours	Tax %	Total
705300	High Lift, ST Move In	370.75	482.75	575.25			4.5	\$
705300	High Lift, ST Move Out	370.75	482.75	575.25			4.5	\$
705300	High Lift, OT Move In	483.00	627.25	747.75			4.5	\$
705300	High Lift, OT Move Out	483.00	627.25	747.75			4.5	\$

Sign Assembly (Non-Electrical)

Item Code	Description	Discount (\$)	Regular (\$)	Show Site (\$)	# Workers	# Hours	Tax %	Total
705020	Sign Assembly, ST Move In Only	80.25	99.00	117.50			4.5	\$
705020	Sign Assembly, OT Move In Only	129.75	160.75	191.50			4.5	\$

Hate math? Let Expresso calculate your rates: https://e.ges.com/022601382/labor/esm



What is Exhibitor Supervision? An exhibitor chooses Exhibitor Supervised so they are able to instruct the laborer. The exhibitor is required to be in the booth and there are no supervision fees. Scheduling a date and time is necessary for this choice.

What is GES Supervision? An exhibitor chooses GES Supervised when they do not want to be present when the work is completed. On most shows and services, there is a minimum surcharge for the professional supervision. Remember, when an exhibitor chooses this option, they do not need to schedule a date and time for services to be completed.



013019 022601382

Hanging Sign / Truss Labor Order Form

All orders are governed by the GES Payment Policy and GES Terms & Conditions of Contract as specified in this Exhibitor Services Manual.

Discount Deadline Date: February 26, 2019

Company Name	Em	ail		Phone Number	Booth Number		
Show Site Contact	Sho	ow Site Email		Show Site Phone Number			
Step 2. Please Indi	cate Service						
Hanging Sign Option							
How many signs will be		Shape of S	Sian				
	_	○ Saua		○ Rectangle			
(if there are multiple sig each sign and label 1 of	ns, please complete an order for f 3, etc)	m for Trian	gle	Circle Other	_		
Type of Sign		Pick Point	rs .				
Banner	O Structural Signage	Number	of structural i	pick points			
Systems	○ Moss			oint			
Dimensions and Weight of Sign Width Height		Have yo	u submitted y	our structurally engineered rigging			
		Dates S	ubmitted				
Length	Total Weightlbs	Assembly					
Height			ur sign requir	e assembly?			
Number of feet from f		○ Yes		○ No			
	eet th Show Rules and Regulations.			emble your sign prior to hanging. So Labor Rate and Information.	ee		
Electrical		Hoists (No	ot provided b	by GES. These services must be			
Is your sign electrical	?		ordered through the facility.)				
	○ No	Are hois	ts required?				
How much power is r	_	○ Yes		○ No			
		if yes, ho	ow many?		_		
Are rotators required?		○ Exhib	itor Owned	GES Rental			
○ Yes	○ No	Supervision	an.				
If yes, How many?		·		ole of the character of comments of			
Exhibitor Owned	GES Rental		vant to super	vise the hanging of your sign?			
		○ Yes		○ No			
			chedule the da B of this form.	ate you would like the sign to be hu	ng		
		Please p		with a contact name and number to			
		• A	30% (\$50.00 e labor rates ate and time	rise without exhibitor present. I minimum) surcharge will be added above for this professional supervis not required. No need to complete ed to Total and Sign.			

Your hanging sign received in the Advanced Warehouse could possibly be hung prior to your arrival only if GES has all of the required information.

Location of Sign

Use the Booth Layout Form provided in the kit to represent your booth and indicate placement of your sign. Sign orientation must be given by providing surrounding booth numbers.



Hanging Sign / Truss Labor Order Form

All orders are governed by the GES Payment Policy and GES Terms & Conditions of Contract as specified in this Exhibitor Services Manual.

Discount Deadline Date: February 26, 2019

Company Name	Email	Phone Number				
Show Site Contact	Show Site Email		Show Site Phone Number			
Truss Options						
Type of Truss	Picl	k Points				
Plated (end plates)Spigot	N	lumber of structural pi	ck points	_		
Size of Truss	sl	The weight, point loads and the load path to the ceiling should be prepared on a .dwg format and reflected on a scaled (Imperial Units) truss/lighting plot plan, submitted along with this order form. A Reflective Ceiling Plot (RCP) may be requested electronically from the installing city to				
○ 12" ○ 20.5" Dimensions Truss Design	ai m					
Width Length			g your drawing. GES is able to reating the dwg for your truss rig at	t		
Total Truss/Lighting Weight		provide assistance at creating the .dwg for your truss r an additional cost. Please see example attached.		at		
Height		sembly				
Number of feet from floor to top of sign:		GES is required to assemble your flown truss prior to installation. See Step 1 of this form for rates.				
Feet	Loc	ation of Truss				
Must be compliant with Show Rules and Reg	guiations.) Aerial/Flown	○ Ground Supported			
Electrical	U	Use the Booth Layout Form provided in the kit to represent				
Do you require an electrical drop to the truss		your booth and indicate truss location from booth boundaries the placement of your sign. Truss Orientation				
			ding surrounding booth numbers.			
How much power is required for the truss?	Hoi	sts				
	A	re hoists required?				
Please provide a diagram for electrical drop	and placement) Yes	○ No			
with your order.	if	yes, how many?		_		
GES will automatically apply your power and the drop on your account. See Electrical Out		Exhibitor Owned	GES Rental			
Order Forms for rates.	sl	Exhibitor owned hoists must be certified. If asked upon on show floor for records, exhibitor must provide within 1 hour				
Truss Attachments	0	f request.				
 Audio Visual Equipment* Signage/Banners Static Lighting Dimmable/Programmable Lighting*			vill automatically apply a motor outlon the booth on your account.	et		
 Dimmable/Programmable Lighting* *Stagehand labor is required. Please refer to the Stagehand Labor Order Form. 		ne ordinary or unusual equired at GES discret nd exhibitor shall inde rganizer from any clair	e deemed considerably heavy, out on a structural engineer stamp may be be simply and the stamp may be simply and defend GES and the shound and/or bodily injuries arising out allation of any truss without awings.	e : w		



Hanging Sign / Truss Labor Order Form

All orders are governed by the GES Payment Policy and GES Terms & Conditions of Contract as specified in this Exhibitor Services Manual.

Discount Deadline Date: February 26, 2019

Company Name	Email	Phone Number	Booth Number
Show Site Contact	Show Site Email	Show Site Phone Number	

Step 3. Schedule Hanging Sign Labor for Exhibitor Supervised Work

Starting time can be guaranteed only when labor is requested for the start of the working day. All exhibit labor scheduled at the start of the working day will be dispatched to booth space. Confirm labor and equipment by 2:30 PM the day before date requested. If labor is not requested for the start of the working day, please have a representative pick up the crew at the labor desk and supervise the work to be done. Upon completion, the Exhibitor's representative will return the crew to the labor desk and approve the work order. Equipment and labor cancelled without a 24 hour notice shall be charged a one (1) hour cancellation fee per worker and equipment. If Exhibitor fails to use the workers and equipment at the time confirmed, a one (1) hour "Not Ready" charge per worker and equipment will apply.

The minimum charge for labor is one (1) hour per worker and equipment. Labor thereafter is charged in half (½) hour increments per worker and equipment. Gratuities in any form, including cash, gifts, or labor hours for work not actually performed are prohibited by GES. GES requires the highest standards of integrity from all employees. Please call our confidential Always Honest hotline at 866.225.8230 to report fraudulent or unethical behavior. All rates are subject to change if necessitated by increased labor and material costs.

Please estimate the number of workers and hours per worker needed for installation. Invoice will be calculated according to actual hours worked, relative to the original estimate and based upon the date received. Additional labor required will be calculated and invoiced at the show site rate.

Move In

Schedule Dates	Schedule Start Time	Schedule End Time	Number of Lifts/Workers
MM/DD/YR	AM PM	AM PM	
MM/DD/YR	AM PM	AM PM	

Schedule Dates	Schedule Start Time	Schedule End Time	Number of Lifts/Workers
MM/DD/YR	AM PM	AM PM	
MM/DD/YR	AM PM	AM PM	

Move Out

Schedule Dates	Schedule Start Time	Schedule End Time	Number of Lifts/Workers
MM/DD/YR	AM PM	AM PM	
MM/DD/YR	AM PM	AM PM	

Schedule Dates	Schedule Start Time	Schedule End Time	Number of Lifts/Workers
MM/DD/YR	AM PM	AM PM	
MM/DD/YR	AM PM	AM PM	

Total and Sign: Return to Fax: (866) 329-1437 • International Fax: (702) 263-1520

Please Sign

X
Authorized Signature

Authorized Name - Please Print

I agree in placing this order that I have accepted GES Payment Policy and GES Terms & Conditions of Contract, including authorization for GES to retain personal information to better serve my need for GES services at future events.

Total Payment Enclosed

Date

\$

H-2 012419



Booth Layout - Hanging Signs

All orders are governed by the GES Payment Policy and GES Terms & Conditions of Contract as specified in this Exhibitor Services Manual.

First Hawaiian International Auto Show Hawaii Convention Center March 29 - 31, 2019 Form Deadline Date: February 26, 2019

Company Name	Email	Phone Number	Booth Number
Show Site Contact	Show Site Email	Show Site Phone Number	




Form Tips:

- · Use bold lines to indicate the outline of your exhibit space.
- If this grid scale is too small for easy drawing return a separate sheet indicating booth layout.
- Return multiple booth layouts if necessary.

Step 1. Booth Information

Each square is	feet square since my booth is	feet wide by	feet long.
Back Adjacent Booth	or Aisle Number:		
Right Side Adjacent l	Booth or Aisle Number:		
Left Side Adjacent Bo	ooth or Aisle Number:		
Front Adjacent Booth	or Aisle Number:		

Step 2. Draw Your Booth Layout



Front of Booth

Review and Return: Return to Fax: (866) 329-1437 • International Fax: (702) 263-1520



4-3 012119

013019 022601382



ADVANCE SHIPMENT

RUSH!

HANGING SIGN

TO:

Full Exhibiting Company Name at Show

First Hawaiian International Auto Show

Name of Exhibition

0220601382

Booth Number

C/O GES 5560 Katella Ave Cypress, CA 90630 USA

> Shipment Should Arrive on or Between: Monday, Feb 11, 2019 - Tuesday, March 12, 2019

Certified Weight Tickets are required for all Shipments. Drivers must check in by 2:00 PM to be guaranteed same day unloading. Warehouse receiving hours are Monday - Friday, 8:00 AM - 3:30 PM; Closed 12:00 PM - 1:00 PM & Holidays.

Jarrier		
Number	of	pieces





ADVANCE SHIPMENT

TO:

Full Exhibiting Company Name at Show

First Hawaiian International Auto Show

Name of Exhibition

0220601382

Booth Number

C/O GES 5560 Katella Ave Cypress, CA 90630 USA

Shipment Should Arrive on or Between:
Monday, Feb 11, 2019 - Tuesday, March 12, 2019

Certified Weight Tickets are required for all Shipments. Drivers must check in by 2:00 PM to be guaranteed same day unloading. Warehouse receiving hours are Monday - Friday, 8:00 AM - 3:30 PM; Closed 12:00 PM - 1:00 PM & Holidays.

Carrier		A CEC
Number	of piece:	s MGES

Electrical Checklist

All orders are governed by the GES Payment Policy and GES Terms & Conditions of Contract as specified in this Exhibitor Services Manual.

First Hawaiian International Auto Show Hawaii Convention Center March 29 - 31, 2019

Completed Credit Card Authorization Form	Required regardless of other form of payment. To secure discount rates, must be received by Electrical Discount Deadline Date.
Completed Electrical Outlet Order Forms	Must include complete Credit Card Authorization, Labor Price List and floor plan to secure discount rates, if applicable. See FAQ for more information or call GES Electrical for assistance.
Completed Labor Order Forms (Floor Work, Booth Work and Equipment Rental)	Floor Work labor must include complete floor plan. Regular or showsite rates on outlets and labor will be applied based on the date the complete order is received.
Complete electrical and overhead lighting layout	A legible, scaled floor plan must include main drop, power usage at each location with a minimum of 5 amps, and orientation. 1000 watts overhead and bay lights require floor plan for focus points.
☐ Still have questions?	Please do not hesitate to contact us at 800-475-2098. We're here to help!



E-1b 100417

Electrical Safety and Regulation

All orders are governed by the GES Payment Policy and GES Terms & Conditions of Contract as specified in this Exhibitor Services Manual.

First Hawaiian International Auto Show Hawaii Convention Center March 29 - 31, 2019

- 1. GES Electrical Jurisdiction (Requires labor and/or material) All distribution of electrical wiring. All facility overhead and floor distribution of electrical wiring. All materials for floor distribution must be supplied by GES Electrical. All motor and equipment hook-ups requiring hard wiring connections. Installation and/or repair of electrical fixtures. Installation of electrical motors and electrical apparatus to be energized.
- 2. Total combined wattage within booth space exceeding 20 amps will require electrical booth work labor. Labor is required to inspect and hook-up equipment pre-wired to plug into our systems. Exhibitors are not permitted to use power unless ordered. Exhibitors found using outlets without an order will be subject to the regular rate for outlets used. Sharing power or plugging into facility outlets is strictly prohibited.
- No outside/external additional power sources are allowed. All show power must be provided by the official Electrical Service Contractor unless special approval is provided.
- 4. Electrical requirements for an exhibit at all convention facilities are for the safety of all Exhibitors and are based on national electrical codes and local ordinances. Too frequently, fires have been traceable to faulty wiring, sometimes because of carelessness and sometimes because of lack of understanding the risks involved. If an Exhibitor is not informed or does not understand basic safety standards for electrical wiring, an electrician should be consulted before shipment is made to the convention facilities.
- 5. Serious risks are involved, which can be eliminated by understanding basic requirements of safe wiring inside your booth. For the safety of you and the public and to avoid code violations, remember these points:
 - All wiring must have a 3-wire grounded cord with a minimum of #14 gauge.
 - Spot or flood lighting is a hazard when lamps are too close to fabrics or other material which can be affected by heat.
 - Cube taps and multi-headed extension cords are not allowed.
 - The use of clip-on sign sockets, latex, or lamp cord wire in displays, or the use of 2-wire clamp on fixtures, is prohibited by order of fire prevention bureaus at trade shows and conventions.
 - Zip cords or two-wire cords are ungrounded and could result in safety hazards. Their use is forbidden in all convention facilities. Please leave all 2-wire cords at home.
 - Exhibitor is responsible for providing surge protectors for their goods. Daisy chaining of power strips is not
 allowed. GES is not responsible for loss or damage resulting from power surges. Furthermore, GES' liability for
 any and all loss or damage is limited to the value of the cost of electrical services provided or depreciated value
 of Goods, whichever is less.
 - You may pre-wire your equipment to match our receptacles. Any other modifications are not accepted. Here is a list of the plugs that match our equipment receptacles:
 - 5 amp 120 volt: Standard U-ground cord cap
 - 20 amp 208 volt 1phase or 3phase: Leviton 3521 or Hubbell 3521
 - 60 amp 208 volt 1phase or 3phase: Daniel Woodhead Plug Y560P
 - 100 amp 208 volt 1phase or 3phase: Litton-Veam Plug CIR01GRH
- 6. In the interest of public safety, exhibits at all convention facilities may be inspected to determine if any violations exist. If they are found, qualified electricians are available to correct the problems. This work will be performed on a time and materials basis. If the Exhibitor does not wish to have the fault corrected, electrical service to the offending booth will not be connected. A fee of \$300.00 may be assessed for the safety and rules violation.



7. GES is not responsible for voltage fluctuation or power failure due to temporary conditions. Exhibitor is responsible for providing surge protectors for their Goods. GES is not responsible for loss or damage resulting from power surges. Furthermore, GES' liability for any and all loss or damage is limited to the value of the cost of electrical services provided or depreciated value of Goods, whichever is less. All electrical installations and connections to all electrical service should be made by a GES electrician. GES will not be responsible for any damage or loss to any equipment, component, computer hardware or software, and/or any damage or bodily injury to any person caused by installation, connection, or plugging in of any electrical outlet by persons other than a GES Electrician.

Reminder

Reminder:

- Check rating plates on your equipment to ensure that you will have the proper power to operate your display.
- Order 24 hour power if required for refrigeration, computer systems, water pumps, heaters, etc.

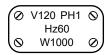


All orders are governed by the GES Payment Policy and GES Terms & Conditions of Contract as specified in this Exhibitor Services Manual.

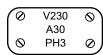
First Hawaiian International Auto Show Hawaii Convention Center March 29 - 31, 2019

How do I know how much power I need?

First, gather a list of all electrical equipment to be powered on in your booth. Consider some of the following elements: lighting, computer equipment, plasmas, company products, AV equipment, and lead retrieval machine. Next, you will want to notate where in your booth space the items will be placed and retrieve the power required for each item. The power voltage/wattage/amperage can be found on the equipment tag located in the back of the item. Typically most items require 110/120 volt power. Machinery leans more towards the 208 or 480 volt power ordered either in single phase or 3 phase. Now you can start calculating how power will be required in each area in your booth space. Start by combining the wattage for the 110/120 volt devices in each area and select an outlet that meets or exceeds this total. It is safer to slightly overestimate your power requirements to help minimize tripping or outages. You must order separate outlets for each electrical appparatus with a minimum of 5 amp at each location.



120 Volt Single Phase 60 Cycle 1000 Watts



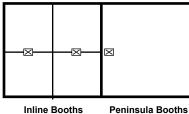
230 volts 30 Amps 3 Phase

Is this price listed for power per day?

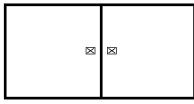
No, the prices listed on the Electrical Outlets Price List are for the duration of the show.

Where will my power be located?

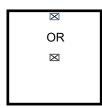
For inline and peninsula booths, you will find your power located on the back side of your booth space. Island/Pavilion booth exhibits will need to submit a diagram indicating where your main power source needs to start from. If GES Electrical does not receive this information, the power will be installed in the center of your booth. Any movements of the main power source after installation will be chargeable on time and materials basis. The first ninety feet of cabling to deliver power to your booth is free. If additional cabling is necessary to power your booth, it will be charged on material and motorized equipment basis. If additional cabling is necessary to power your booth, it will be charged on time, material, and motorized equipment basis. In the following diagrams, the symbol represents the approximate location of power outlets. Main Drop Locations must be indicated on the floor plan as MDL. For Island or Pavilion booths, you need to designate one location for each outlet you order. Multiple outlet locations will be charged on a time, equipment and material basis.



Peninsula Booths



Back-to-Back Peninsula Booths



One drop will be provided within the booth when power source is in the ceiling or one location on perimeter when power is in the floor.

Island/Pavillion Booths

What is a Main Drop Location (MDL)/Additional Drop?

MDL is the main power source located in your booth. Power is then distributed from this point. If you do not want cords run on the floor throughout your booth, you may choose to request additional drops within your booth space billed on time, equipment, and material basis. The location of the main drop should be placed in area that can either be hid or kept out of sight (i.e. closet or storage area).

How many places do I have to plug into?

You will have two connection points to plug into. Power strips can provide additional sockets, but keep in mind the power you have reserved for your booth space. Additional sockets do not mean additional power. Power strips are designed to trip at 1500 watts/15 amps. Use of the power strip on a 2000 watt outlet location will drop the use in that location to 1500 watts/15 amps. All orders exceeding 120 volts/20 amps provide one connection point only. They cannot accommodate power strips and require labor.

Do I need 24 hour power?

If you have equipment that requires power service to be on throughout the entire show (i.e. refrigerators, programmable equipment), we would recommend ordering 24 hr services. Power is turned on ½ hour before the show opens and turned off ½ hour after the show closes.



When will my power be turned on during move-in?

Every attempt is made to have power installed by the end of day on exhibitor's assigned target date. Freight hold areas (typically by freight doors) are done as space becomes available. Any special requests should be communicated to the GES Electrical Department pre-show. Once on-site, please visit the GES Electrical Service Desk.

Why are the power outlet rates for the outdoor lots higher?

The rates are higher than indoor rates because the outdoor lots have minimal available power source locations. The cost is inclusive of getting power to multiple strategic power source locations in the lots. Getting the power from these locations to your booth is chargeable on a time and material basis, outside of the first ninety feet of cabling that is free. This may include cables, ramps, transformers, etc.

Do I need lighting?

Full facility lights will be turned on during show hours; however, some exhibitors choose to enhance the look of their booth or product by directing light to these areas. GES Electrical has different lighting options available. Contact GES Electrical department pre-show for suggestions and recommendations.

Can I hang my own lights?

Exhibitors (not EAC's) may hang up to four (4) arm lights per total booth space as long as the power does not exceed 2000 watts/20 amps.

Do I need to order power for the lighting I use in my booth?

Power needs to be ordered for any lights brought in by an exhibitor or EAC. Power is included for lights ordered on the Lighting Order Form. Power is not included for lights ordered on the Standard Exhibit Systems and must be ordered separately.

How do I know if I need to order labor?

Referencing the Show Site Work Rules, for safety and liability reasons, GES Electrical is required to provide distribution of all electrical wiring from the main power source (MDL) and to other power locations in your booth typically run under carpet; this is considered Floor Work labor. A good rule of thumb for estimating your floor work labor is three extension cords per hour. You may also reference previous GES Electrical invoices. Any connection of an electrical apparatus in your booth space exceeding total combined wattage of a 2000 watt/20 amp service must also be performed by electricians. This includes, but not limited to, hook-up of electrical equipment, distribution above carpet, installation of lights, monitors, hanging signs, and electrical booth structures; this is considered Booth Work labor. Both types of labor can be ordered on the Electrical Labor Order Form. Accurate estimates can help avoid additional show site labor for unscheduled returns/Go Backs. Additional electricians are billed at showsite rates. Exhibitors are responsible for managing the labor. Please notify the service desk immediately if you are not satisfied with the labor for any reason. Dismantle labor is calculated at 50% of the installation time and is based on the date and time the show closes and move-out time frames (overtime rates may apply); this is an automatic charge and does not need to be scheduled. If the nature of your booth requires specific dismantle requests, please advise GES Electrical service desk. Equipment used for dismantle is billed at one (1) hour minimum. Labor orders submitted for Floor Work – Exhibitor Supervised and Booth work must provide date and time. GES Electrical does not require a date and time as this labor will be performed and completed prior to your arrival, dependent on receiving power, floor plan and payment.

Do I need to order labor to hang my lights?

Referencing the Electrical Outlets Order Form for GES Electrical lights: For inline and peninsula booths that require placement in the back of the booth, labor is included in the price of the lights. For peninsula and island booths that require placement away from the main power source and throughout the booth space, exhibitors are required to order labor. Keep in mind, depending on location and height, equipment may be required and billed accordingly. Typically, lights hung over 12ft require a scissor lift. Equipment rental is recommended for expediting larger quantities of light. If the lights are exhibitor owned, outside of the four (4) arm light rule, a labor order is required.

What if I want to use my own cords and plug strips?

Exhibitors may use their own extension cords and power strips under the regulations provided on the Electrical Safety and Regulations form (to be used over carpet only and not exposed to attendee foot traffic). Be sure to advise the electricians working in your booth that you have brought your own materials. All materials under the carpet must be supplied by GES Electrical for safety reasons.

What is an electrical floor plan and why do I need one?

A floor plan provides the electricians with the necessary information to perform the work requested in your booth space. A floor plan must have the following components: must be scaled, have orientation (call out the surrounding booths in accordance to front/back/sides in your booth), Main Drop Location (MDL), and power distribution points (provide specific measurements of these locations). GES Electrical must also receive an electrical floor plan for placements of the 1000 watt overhead lights.





How can I ensure that I receive the discount rates on my electrical order?

Be sure to submit the following by the electrical discount deadline date:

- · Complete valid Payment and Credit Card Authorization.
- · Order Electrical Outlets
- Schedule Electrical Labor if distribution is required or for the hook up of electrical apparatus.
- Return complete Booth Layout Form. Prefer submission in PDF or CAD form.

All of the items listed above must be received on or before the discount deadline date in order to receive the discount rates. If one item is incomplete or missing, the order is considered incomplete and the outlet rates will be placed at regular rates and the labor rates will be based on when a complete order is received. Common examples of incomplete orders are (but not limited to) unreadable floor plans, will call (missing date/time), bulk power, no main drop location, and power/floor plan revisions. If you have any questions or concerns, please contact us.

How do I know if my Hanging Sign is Electrical?

Your sign is electrical if it requires electricity, requires a hoist or rotator, or exceeds 300lbs. Hanging Signs require lift equipment to reach the ceiling and must be ordered on the Hanging Sign Order Form. Hanging Sign must be received at the advanced warehouse and the order and payment to GES Electrical office by the discount deadline date.



Electrical Outlets Order Form

All orders are governed by the GES Payment Policy and GES Terms & Conditions of Contract as specified in this Exhibitor Services Manual.

First Hawaiian International Auto Show Hawaii Convention Center March 29 - 31, 2019 Discount Deadline Date: February 26, 2019

Company Name	Email	Phone Number	Booth Number
Show Site Contact	Show Site Email	Show Site Phone Number	



Easy Ordering Tips:

- Order your outlet(s) for each area in your booth requiring power, 5 amp minimum required. Be sure to submit your electrical floor plan that designates a main drop location (MDL). There must be an MDL provided for all Island booths.
- If you would like to order 220V, 380V or 480V outlets, please call for quote.

120v Motor and Equipment Outlets

Item Code	Description	Discount (\$)	Regular (\$)	Qty	Tax %	Total
700001	005 Amp/500 Watts, 1/4 HP 120V	137.00	203.00		4.5	\$
700002	010 Amp/1000 Watts, 1/4 HP 120V	244.00	362.50		4.5	\$
700003	015 Amp/1500 Watts, 1/4 HP 120V	297.75	444.00		4.5	\$
700004	020 Amp/2000 Watts, 1/4 HP 120V	352.75	526.50		4.5	\$
700005	030 Amp, 1 HP 120V	488.00	729.00		4.5	\$

3P 208v Motor and Equipment Outlets*

	or zoor motor and zgalpmont outlots						
Item Code	Description	Boost	Discount (\$)	Regular (\$)	Qty	Tax %	Total
700022	010 Amp, 1 HP 208V / 3Phase		488.00	729.00		4.5	\$
700024	020 Amp, 3 HP 208V / 3Phase		681.00	1,019.25		4.5	\$
700025	030 Amp, 5 HP 208V / 3Phase		873.25	1,307.00		4.5	\$
700026	060 Amp, 10 HP 208V / 3Phase		1,162.25	1,740.75		4.5	\$
700027	100 Amp, 20 HP 208V / 3Phase		1,500.25	2,247.75		4.5	\$
700028	200 Amp, 50 HP 208V / 3Phase		2,415.50	3,620.50		4.5	\$

^{*} Requires booth work labor (See Electrical Booth Work Labor Order Form); maximum one (1) connection per outlet. If no labor form is received for booth work, an automatic labor ticket will be generated and billed accordingly. Rates based on when complete information is received.

Transformers

Item Code	Description	Discount (\$)	Regular (\$)	Qty	Tax %	Total
700114	Amp, Buck Boost Per Amp, 20 Amps Minimum	7.20	10.00		4.5	\$

Exhibitors are not permitted to use power unless ordered. Exhibitors found using outlets without an order will be subject to the regular rate for outlets used. Sharing power or plugging into facility outlets is strictly prohibited.

Cancellation Policy: Items cancelled will be charged 50% of original price after move-in begins and 100% of original after installation.

Total and Sign: Return to Fax: (866) 329-1437 • International Fax: (702) 263-1520

Please Sign	x	
	Authorized Signature	
	Authorized Name - Please Print	Date

I agree in placing this order that I have accepted GES Payment Policy and GES Terms & Conditions of Contract, including authorization for GES to retain personal information to better serve my need for GES services at future events.

Total Payment Enclosed

\$

By signing and delivering the Electrical Outlets Order Form to GES Electrical, the customer agrees to all terms and conditions printed on this form along with the information provided on the Frequently Asked Questions and the Safety and Regulations Form.



24 Hour Electrical Outlets Order Form

All orders are governed by the GES Payment Policy and GES Terms & Conditions of Contract as specified in this Exhibitor Services Manual.

First Hawaiian International Auto Show Hawaii Convention Center March 29 - 31, 2019 Discount Deadline Date: February 26, 2019

Company Name	Email	Phone Number	Booth Number
Show Site Contact	Show Site Email	Show Site Phone Number	



Easy Ordering Tips:

- Order your outlet(s) for each area in your booth requiring power, 5 amp minimum required. Be sure to submit your electrical floor plan that designates a Main Drop Location (MDL). There must be an MDL provided for all Island booths.
- If you would like to order 220V, 380V or 480V outlets, please call for quote.

120v Motor and Equipment Outlets

1200 1010	ov Motor and Equipment Oditiets					
Item Code	Description	Discount (\$)	Regular (\$)	Qty	Tax %	Total
700001	005 Amp/500 Watts, 1/4 HP 120V	274.00	406.00		4.5	\$
700002	010 Amp/1000 Watts, 1/4 HP 120V	488.00	725.00		4.5	\$
700003	015 Amp/1500 Watts, 1/4 HP 120V	595.50	888.00		4.5	\$
700004	020 Amp/2000 Watts, 1/4 HP 120V	705.50	1,053.00		4.5	\$
700005	030 Amp, 1 HP 120V	976.00	1,458.00		4.5	\$

3P 208v Motor and Equipment Outlets*

Item Code	Description	Boost	Discount (\$)	Regular (\$)	Qty	Tax %	Total
700022	010 Amp, 1 HP 208V / 3Phase		976.00	1,458.00		4.5	\$
700024	020 Amp, 3 HP 208V / 3Phase		1,362.00	2,038.50		4.5	\$
700025	030 Amp, 5 HP 208V / 3Phase		1,746.50	2,614.00		4.5	\$
700026	060 Amp, 10 HP 208V / 3Phase		2,324.50	3,481.50		4.5	\$
700027	100 Amp, 20 HP 208V / 3Phase		3,000.50	4,495.50		4.5	\$
700028	200 Amp, 50 HP 208V / 3Phase		4,831.00	7,241.00		4.5	\$

^{*} Requires booth work labor (See Electrical Booth Work Labor Order Form); maximum one (1) connection per outlet. If no labor form is received for booth work, an automatic labor ticket will be generated and billed accordingly. Rates based on when complete information is received.

Transformers

TTUTIO	illois					
Item Code	Description	Discount (\$)	Regular (\$)	Qty	Tax %	Total
700114	Amp, Buck Boost Per Amp, 20 Amps Minimum	7.20	10.00		4.5	\$

Exhibitors are not permitted to use power unless ordered. Exhibitors found using outlets without an order will be subject to the regular rate for outlets used. Sharing power or plugging into facility outlets is strictly prohibited.

Cancellation Policy: Items cancelled will be charged 50% of original price after move-in begins and 100% of original after installation.

I O	ta	and	Sign:	Return to Fa	x: (866)) 329-1437	 International 	Fax:	(702)	263-	1520
-----	----	-----	-------	--------------	----------	------------	-----------------------------------	------	-------	------	------

Please	
Sign	

X

Authorized Signature

Authorized Name - Please Print

I agree in placing this order that I have accepted GES Payment Policy and GES Terms & Conditions of Contract, including authorization for GES to retain personal information to better serve my need for GES services at future events.

Total Payment Enclosed

\$

By signing and delivering the 24 Hour Electrical Outlets Order Form to GES Electrical, customer agrees to all terms and conditions printed on this form along with information provided on the Frequently Asked Questions and Safety and Regulations Form.



022601382

Lighting Order Form

All orders are governed by the GES Payment Policy and GES Terms & Conditions of Contract as specified in this Exhibitor Services Manual.

First Hawaiian International Auto Show Hawaii Convention Center March 29 - 31, 2019 Discount Deadline Date: February 26, 2019

Company Name	Email	Phone Number	Booth Number
Show Site Contact	Show Site Email	Show Site Phone Number	



Easy Ordering Tips:

- GES Electrical offers a variety of booth lighting solutions that meet the requirements of the facilities.
- 1000 Watt Overhead Floodlight (700361): This is a catwalk mounted spotlight and a solution for highlighting approximately 10' x 10' area of your booth space. Typically used to spot light a 10' back wall or light spotting a vehicle.

700361



Lighting Options

Item Code	Description	Discount (\$)	Regular (\$)	Qty	Tax %	Total
700361	Floodlight, 1000 Watt Overhead**	485.25	724.75			\$

Price includes outlet for lights only. Labor is included for inline and peninsula booths where lights are installed at the back of the booth.

** May require labor and/or lift at additional charge due to the nature of the building and equipment required to install these lights. Please include a Booth Layout form or provide your own detailed drawing, for placement of main drop locations (MDL), outlets and fixtures. Regular rates will be applied on lights regardless of when order was received, if either is not provided with your electrical order.

Cancellation Policy: Items cancelled will be charged 50% of original price after move-in begins and 100% of original price after installation.

Total and Sign: Return to Fax: (866) 329-1437 • International Fax: (702) 263-1520

Please Sign	X	
	Authorized Signature	
	Authorized Name - Please Print	Date

I agree in placing this order that I have accepted GES Payment Policy and GES Terms & Conditions of Contract, including authorization for GES to retain personal information to better serve my need for GES services at future events.

Total Payment Enclosed

٠.		
•		

By signing and delivering the Lighting Order Form to GES Electrical, customer agrees to all terms and conditions printed on this form along with information provided on the Frequently Asked Questions and Safety and Regulations Form.

013019 022601382

Electrical Floorwork Labor Order Form

All orders are governed by the GES Payment Policy and GES Terms & Conditions of Contract as specified in this Exhibitor Services Manual.

First Hawaiian International Auto Show Hawaii Convention Center March 29 - 31, 2019 Discount Deadline Date: February 26, 2019

Company Name	Email	Phone Number	Booth Number
Show Site Contact	Show Site Email	Show Site Phone Number	,



Easy Ordering Tips:

- Electrical Labor is required for all under carpet distribution of electrical wiring, all facility overhead distribution of electrical wiring connections, installation and/or repair of electrical fixtures and installation of electrical motors and electrical apparatus.
- All materials under carpet must be supplied by GES Electrical for safety reasons.
- Straight Time: Monday through Friday from 8:00 AM to 4:30 PM.
- Overtime: All other times Monday through Friday. All day Saturday, Sunday & Holidays.

Step 1. Order Labor

Item Code	Description	Discount (\$)	Regular (\$)	Show Site (\$)	# of Electricians	# Hours	Tax %	Total
705060	Electrical, ST	99.00	123.50	148.25			4.5	\$
705060	Electrical, OT	148.25	185.50	222.50			4.5	\$

Step 2. Please Indicate Service



What is Exhibitor Supervision? An exhibitor chooses Exhibitor Supervised so they are able to instruct the laborer in person. The exhibitor is required to be in the booth and there are no supervision fees. A scheduled date and time is necessary for this option.

What is GES Supervision? An exhibitor chooses GES Supervised when they want the work completed prior to their assigned target date and time. This allows exhibitors to start their booth build at their assigned target date and time. On most shows and services, there is a minimum surcharge for the professional supervision. Remember, when an exhibitor chooses this option, they do not need to schedule a date and time for services to be completed.

Floor Work (Under Carpet Electrical Distribution)

Option 1

Exhibitor Supervised

- You must schedule date & time below as well as # of electricians and estimated hours.
- GES assumes no liability for loss, damage or bodily injury arising out of the installation and/or dismantling of Exhibitor's property by GES provided union labor. Exhibitor assumes the responsibility, and any liability arising therefrom, for the work performed by union labor under Exhibitor's supervision. Exhibitors must stay clear during movement of freight.
- Labor cannot be scheduled prior to assigned target date.
- If an electrical floor plan has been received with distribution points, GES electrical floor work labor is required. If no floor work labor is received, GES will process a floor work labor order as an Okay to Proceed. Rates will be based on when the floor plan was received.

Option 2

- GES Supervised (OK to proceed without exhibitor.)
- A 30% (\$50 minimum) surcharge will be added to the labor rates above for this professional supervision.
- Date and time not required. No need to complete Step 3.
 Proceed to Total and Sign.

Is there more than one (1) main drop location?					
Yes	No				
If yes, please refer	to the Electrica	I Equipment Order Form for			
additional pricing that may apply.					



Electrical Floorwork Labor Order Form

All orders are governed by the GES Payment Policy and GES Terms & Conditions of Contract as specified in this Exhibitor Services Manual.

Discount Deadline Date: February 26, 2019

Company Name	Email	Phone Number	Booth Number
Show Site Contact	Show Site Email	Show Site Phone Number	

Step 3. Schedule Electrical Labor for Exhibitor Supervised Floorwork

Installation

Starting time can be guaranteed only when labor is requested for the start of the working day at 8:00 AM. All exhibit labor for 8:00 AM starting times will be dispatched to the booth space. Confirm labor and equipment by 2:30 PM the day before date requested. Upon completion, the Exhibitor's representative will return the crew to the labor desk and approve the work order. Equipment and labor cancelled without a 24 hour notice shall be charged a one (1) hour cancellation fee per worker and equipment. If Exhibitor fails to use the workers and equipment at the time confirmed, a one (1) hour "No-Show" charge per worker and equipment will apply.

The minimum charge for labor is one (1) hour per worker and equipment. Labor thereafter is charged in half (1/2) hour increments per worker and equipment. Gratuities in any form, including cash, gifts, or labor hours for work not actually performed are prohibited by GES Electrical. GES Electrical requires the highest standards of integrity from all employees. Please call our confidential Always Honest hotline at 866.225.8230 to report fraudulent or unethical behavior. All rates are subject to change if necessitated by increased labor and material costs.

Schedule Dates	Schedule Start Time	Schedule End Time	Number of Electricians
MM/DD/YR	AM PM	AM PM	
MM/DD/YR	AM PM	AM PM	
Diamanda			

Dismantle

Schedule Dates	Schedule Start Time	Schedule End Time	Number of Electricians
MM/DD/YR	AM PM	AM PM	
MM/DD/YR	AM PM	AM PM	

Please include Electrical Booth Layout Form or provide your own detailed drawing for placement of main drop location (MDL), outlets and fixtures. Regular rates will be applied on outlets and applicable rates on labor, regardless of when the order was received, if either is not provided with your electrical order.

All floor plans are reviewed prior to show site to circuit a hall print for installation of power. A fee of \$50.00 will be billed for this time.

Total and Sign: Return to Fax: (866) 329-1437 • International Fax: (702) 263-1520

Please Sign	x	
<u> </u>	Authorized Signature	
	Authorized Name - Please Print	Date

I agree in placing this order that I have accepted GES Payment Policy and GES Terms & Conditions of Contract, including authorization for GES to retain personal information to better serve my need for GES services at future events.

Total Payment Enclosed

\$

By signing and delivering the Electrical Floorwork Labor Order Form to GES Electrical, the customer agrees to all terms and conditions printed on this form along with the information provided on the Frequently Asked Questions and the Safety and Regulations Form.



382

Electrical Booth Work Labor Order Form

All orders are governed by the GES Payment Policy and GES Terms & Conditions of Contract as specified in this Exhibitor Services Manual.

First Hawaiian International Auto Show Hawaii Convention Center March 29 - 31, 2019 Discount Deadline Date: February 26, 2019

Company Name	Email	Phone Number	Booth Number
Show Site Contact	Show Site Email	Show Site Phone Number	



Easy Ordering Tips:

- All outlets over 20 amps and/or with a voltage of 120 volts or higher will require electrical labor.
- · Labor is required to inspect pre-wired equipment to plug into our system
- Straight Time: Monday through Friday from 8:00 AM to 4:30 PM.
- Overtime: All other times Monday through Friday. All day Saturday, Sunday & Holidays.

Step 1. Order Labor

Item Code	Description	Discount (\$)	Regular (\$)	Show Site (\$)	# of Electricians	# Hours	Tax %	Total
705061	Electrical, ST	99.00	123.50	148.25			4.5	\$
705061	Electrical, OT	148.25	185.50	222.50			4.5	\$
Item Code	Description	Discount (\$)	Regular (\$)	Show Site (\$)	# of Equipment	# Hours	Tax %	Total
705301	Scissor Lift, ST	361.50	452.00	542.25			4.5	\$
705301	Scissor Lift, OT	453.75	567.50	681.00			4.5	\$

Step 2. Please Indicate Service

Booth Work (Hanging Lights and Hooking up of Electrical Equipment)

- O Hook Up: Connection and hard-wiring of all 208 or higher voltage services, electrical motors or disconnects. Connection of total combined wattage within booth space exceeding 20 amps may require electrical labor.
- Lighting
 - · Assembly and installation of all mechanically fastened static lighting when wattage exceeds 2000 watts and hard-wiring of all 208 or higher.
- Miscellaneous
 - · Any electrical distribution and/or mechanical fastening to the exhibit or display of all electrical equipment, lighting fixtures, power tracks, etc.



Electrical Booth Work Labor Order Form

All orders are governed by the GES Payment Policy and GES Terms & Conditions of Contract as specified in this Exhibitor Services Manual.

Discount Deadline Date: February 26, 2019

Company Name	Email	Phone Number	Booth Number
Show Site Contact	Show Site Email	Show Site Phone Number	er

Step 3. Schedule Electrical Labor for Booth Work

Installation

Start time can be guaranteed only when labor is requested for the start of the working day at 8:00 AM. All exhibit labor for 8:00 AM start times will be dispatched to the booth space. Confirm labor and equipment by 2:30 PM the day before date requested. Upon completion, the Exhibitor's representative will return the crew to the labor desk and approve the work order. Equipment and labor cancelled without a 24 hour notice shall be charged a one (1) hour cancellation fee per worker and equipment. If Exhibitor fails to use the workers and equipment at the time confirmed, a one (1) hour "No-Show" charge per worker and equipment will apply.

The minimum charge for labor is one (1) hour per worker and equipment. Labor thereafter is charged in half (1/2) hour increments per worker and equipment. Gratuities in any form, including cash, gifts, or labor hours for work not actually performed are prohibited by GES Electrical. GES Electrical requires the highest standards of integrity from all employees. Please call our confidential Always Honest hotline at 866.225.8230 to report fraudulent or unethical behavior. All rates are subject to change if necessitated by increased labor and material costs.

Schedule Dates	Schedule Start Time	Schedule End Time	Number of Electricians
MM/DD/YR	AM PM	AM PM	
MM/DD/YR	AM PM	AM PM	

Schedule Dates	Schedule Start Time	Schedule End Time	Number of Electricians
MM/DD/YR	AM PM	AM PM	
MM/DD/YR	AM PM	AM PM	

Dismantle

Schedule Dates	Schedule Start Time	Schedule End Time	Number of Electricians
MM/DD/YR	AM PM	AM PM	
MM/DD/YR	AM PM	AM PM	

Schedule Dates	Schedule Start Time	Schedule End Time	Number of Electricians
MM/DD/YR	AM PM	AM PM	
MM/DD/YR	AM PM	AM PM	

Total and Sign: Return to Fax: (866) 329-1437 • International Fax: (702) 263-1520

Please Sign

Authorized Signature

Authorized Name - Please Print

Terms & Conditions of Contract, including authorization for GES to retain personal information to better serve my need for GES

Total Payment **Enclosed**

Date

services at future events.

I agree in placing this order that I have

accepted GES Payment Policy and GES

By signing and delivering the Electrical Booth Work Labor Order Form to GES Electrical, the customer agrees to all terms and conditions printed on this form along with the information provided on the Frequently Asked Questions and the Safety and Regulations Form.

Booth Layout - Electrical

All orders are governed by the GES Payment Policy and GES Terms & Conditions of Contract as specified in this Exhibitor Services Manual.

Email

First Hawaiian International Auto Show Hawaii Convention Center March 29 - 31, 2019

Company Name

Form Deadline Date: February 26, 2019

Booth Number

Phone Number

requirements must be met in order for Booth	Show Site Contact				Show	Site Email			Sho	w Site Pho	ne Numbe	r
Form Tips: Use bold lines to indicate the outline of your booth. As a check and balance, please be sure the power allotted on the booth layout form matches the outlet(s) ordered on the Electrical Outlets Order Form. Each power distribution point should have a minimum of 5 amps. No bulking of power is allowed. Notate any 24 hour power requirements on the booth layout, i.e. refrigerator, uninterrupted power equipmed. If this grid scale is too small for easy drawing return a separate sheet indicating booth layout. Return multiple booth layouts if necessary. Can be submitted through PDF or CAD. Step 1. Booth Information Each square is feet square since my booth is feet wide by feet long. Step 2. Draw Your Booth Layout Back of Booth Number (indicate adjacent booth or aisle number:) Please note the following requirements must be met in order for Booth Layout to be accepted. Nain Drop Location (MDL) listed Power distribution points listed Readable/Legible Indicate Adjacent Booth or	Main Drop Locati	on		\oplus	120 V _	A	AMPS		0	208 V S	Single Ph	ase AMPS
Use bold lines to indicate the outline of your booth. As a check and balance, please be sure the power allotted on the booth layout form matches the outlet(s) ordered on the Electrical Outlets Order Form. Each power distribution point should have a minimum of 5 amps. No bulking of power is allowed. Notate any 24 hour power requirements on the booth layout, i.e. refrigerator, uninterrupted power equipmed. If this grid scale is too small for easy drawing return a separate sheet indicating booth layout. Return multiple booth layouts if necessary. Can be submitted through PDF or CAD. Step 1. Booth Information Each square is feet square since my booth is feet wide by feet long. Step 2. Draw Your Booth Layout Back of Booth Number (indicate adjacent booth or aisle number:) Please note the following requirements must be met in order for Booth Layout to be accepted. Orientation listed Nain Drop Location (MDL) listed Orientation listed Power distribution points listed Readable/Legible Indicate Adjacent Booth or	208 V Three Pha	se	_ AMPS		480 V T	hree Phas	se	AMPS				
As a check and balance, please be sure the power allotted on the booth layout form matches the outlet(s) ordered on the Electrical Outlets Order Form. Each power distribution point should have a minimum of 5 amps. No bulking of power is allowed. Notate any 24 hour power requirements on the booth layout, i.e.refrigerator, uninterrupted power equipme. If this grid scale is too small for easy drawing return a separate sheet indicating booth layout. Return multiple booth layouts if necessary. Can be submitted through PDF or CAD. Step 1. Booth Information Each square is feet square since my booth is feet wide by feet long. Step 2. Draw Your Booth Layout Back of Booth Number (indicate adjacent booth or aisle number:) Please note the following requirements must be met in order for Booth Layout to be accepted. Orientation listed. **Adjacent Booth or Booth o	Form Ti	ps:										
ordered on the Electrical Outlets Order Form. Each power distribution point should have a minimum of 5 amps. No bulking of power is allowed. Notate any 24 hour power requirements on the booth layout, i.e.refrigerator, uninterrupted power equipmed. If this grid scale is too small for easy drawing return a separate sheet indicating booth layout. Return multiple booth layouts if necessary. Can be submitted through PDF or CAD. Step 1. Booth Information Each square is feet square since my booth is feet wide by feet long. Step 2. Draw Your Booth Layout Back of Booth Number (indicate adjacent booth or aisle number:) Please note the following requirements must be met in order for Booth Layout to be accepted. Orientation listed Main Drop Location (MDL) listed Adjacent Booth or	• Use bol	d lines to	indicate	the ou	tline of	your boo	oth.					
amps. No bulking of power is allowed. Notate any 24 hour power requirements on the booth layout, i.e.refrigerator, uninterrupted power equipmed. If this grid scale is too small for easy drawing return a separate sheet indicating booth layout. Return multiple booth layouts if necessary. Can be submitted through PDF or CAD. Step 1. Booth Information Each square is feet square since my booth is feet wide by feet long. Step 2. Draw Your Booth Layout Back of Booth Number (indicate adjacent booth or aisle number:) Please note the following requirements must be met in order for Booth Layout to be accepted: Orientation listed Nain Drop Location (MDL) listed Power distribution points listed Power distribution points listed Readable/Legible Indicate Adjacent Booth or												
Notate any 24 hour power requirements on the booth layout, i.e.refrigerator, uninterrupted power equipme If this grid scale is too small for easy drawing return a separate sheet indicating booth layout. Return multiple booth layouts if necessary. Can be submitted through PDF or CAD. Step 1. Booth Information Each square is feet square since my booth is feet wide by feet long. Step 2. Draw Your Booth Layout Back of Booth Number (indicate adjacent booth or aisle number:) Please note the follow requirements must be met in order for Booth Layout to be accepted. Orientation listed Main Drop Location (MDL) listed. Power distribution points listed. Readable/Legible Indicate Adjacent Booth or Indicate Adjacent Booth or						Form. Ea	ach pov	ver distri	bution p	oint sh	ould hav	ve a minimum of 5
If this grid scale is too small for easy drawing return a separate sheet indicating booth layout. Return multiple booth layouts if necessary. Can be submitted through PDF or CAD. Step 1. Booth Information Each square is feet square since my booth is feet wide by feet long. Step 2. Draw Your Booth Layout Back of Booth Number (indicate adjacent booth or aisle number:) Please note the following requirements must be met in order for Booth Layout to be accepted. Orientation listed. Orientation listed. Orientation listed. Power distribution points listed. Power distribution points listed. Readable/Legible Indicate Adjacent Booth or Indicate Adjacent Booth or	•		•			on the l	hooth Ia	vout i e	rofrigor	ator un	intarrur	oted nower equipmen
Return multiple booth layouts if necessary. Can be submitted through PDF or CAD. Step 1. Booth Information Each square is feet square since my booth is feet wide by feet long. Step 2. Draw Your Booth Layout Back of Booth Number (indicate adjacent booth or aisle number:) Please note the following requirements must be met in order for Booth Layout to be accepted. Orientation listed. Adjacent Booth or Indicate Adjacent Booth or Adjacent Booth or PDF or CAD. Indicate Adjacent Booth or Booth or Booth or Indicate Adjacent Booth or PDF or CAD. Indicate Adjacent Booth or Indicate Adjacent Booth or Indicate Adjacent Booth or PDF or CAD. Indicate Adjacent Booth or Indicate Adjacent Booth or		•	•					•	-			
Each square is feet square since my booth is feet wide by feet long. Step 2. Draw Your Booth Layout Back of Booth Number (indicate adjacent booth or aisle number:) Please note the following requirements must be met in order for Booth Layout to be accepted: Orientation listed Main Drop Location (MDL) listed Power distribution points listed Readable/Legible Indicate Adjacent Booth or	_				-	-		•		-	-	,
Back of Booth Number (indicate adjacent booth or aisle number:) Please note the following requirements must be met in order for Booth Layout to be accepted: Orientation listed Main Drop Location (MDL) listed Power distribution points listed Readable/Legible Indicate Adjacent Booth or	Step 1. Booth In	nformat	tion									
Back of Booth Number (indicate adjacent booth or aisle number:) Please note the following requirements must be met in order for Booth Layout to be accepted: Orientation listed Main Drop Location (MDL) listed Power distribution points listed Readable/Legible Indicate Adjacent Booth or	Each square isfe	eet square s	since my bo	oth is	fee	et wide by_	1	feet long.				
Back of Booth Number (indicate adjacent booth or aisle number:) Please note the following requirements must be met in order for Booth Layout to be accepted: Orientation listed Main Drop Location (MDL) listed Power distribution points listed Readable/Legible Indicate Adjacent Booth or	Step 2. Draw Yo	our Boo	th Lay	out								
Indicate Adjacent Booth or	•				ber (indic	cate adiad	cent boo	th or aisle	e numbe	r:)	
Indicate Adjacent Booth or											/	Please note the following
Indicate Adjacent Booth or												'
Indicate Adjacent Booth or Adian Drop Location (MDL) listed Power distribution points listed Readable/Legible Indicate Adjacent Booth or												Layout to be accepted:
Indicate Adjacent Booth or (MDL) listed Power distribution points listed Readable/Legible Indicate Adjacent Booth or												Orientation listed
Indicate Adjacent Booth or												
Indicate Adjacent Booth or Adjacent Booth or												' '
Indicate Adjacent Booth or Indicate Adjacent Booth or												1 '
Adjacent Booth or Booth or				•••••								, readable/Legible
Adjacent Booth or Booth or												
Adjacent Booth or Booth or												Indianta
Booth or Booth or												
Aisle Number: Aisle Number: Aisle Number:												Booth or
	Aisle Number:											Aisle Number:
											ļ	

013019 022601382

Front of (indicate adjacent booth or aisle number:

Review and Return: Return to Fax: (866) 329-1437 • International Fax: (702) 263-1520

Notice of Intent to Use EAC and Policies and Procedures

All orders are governed by the GES Payment Policy and GES Terms & Conditions of Contract as specified in this Exhibitor Services Manual.

First Hawaiian International Auto Show Hawaii Convention Center March 29 - 31, 2019

Form Deadline Date: February 25, 2019

Company Name

Email

Phone Number

Booth Number



Attention:

This form must be completed by the Exhibitor only. An EAC cannot complete this form on behalf of the exhibitor.

An Exhibitor Appointed Contractor (EAC) is a company other than the "general or official" service provider on the show that requires access to your booth during installation and dismantling. The EAC may only provide services in the facility that are not designated by the facility as "exclusive" to a designated provider, or by the show organizer in a contract as an exclusive service for the "general or official" service provider or other third party.

No EAC will be allowed to work in an exhibitor's booth if this Notice of Intent to Use EAC and Policies and Procedures form, a valid Certificate of Insurance and the Agreement, and Rules and Regulations between GES and the EAC form is not completed by an authorized representative and received by GES by the deadline indicated above. This Notice of Intent to Use EAC and Policies and Procedures form must be completed for every third party (as well as any other third party ordering or requesting services from GES on behalf of exhibitor) at the above show. Multiple booths are not to be listed on one form.

Exhibitor Appointed Contractor:				
Contact Name:			Cell Phone:	
Street Address:			Email:	
City:	Sta	ate:	Zip/Pos	stal Code:
Office Phone: (area code)	Fax: (area code)		
Description of proposed service for Exhibitor:				

This form will only be accepted if it is executed by an authorized representative of the exhibiting company, and must include:

- An executed Agreement and Rules and Regulations between GES and EAC.
- A valid certificate of insurance prepared by the EAC's insurance agent with the minimum coverages as set forth in the Agreement and Rules and Regulations between GES and EAC.
- PLEASE NOTE: All Certificates of Insurance must be uploaded through CertFocus here: https://www.certfocus.com/expresso/ *There is a \$21.00 service fee per upload, this fee also applies if the certificate is mailed to GES.

Please Sign	×	
0.5	Authorized Exhibitor Signature	
	Authorized Exhibitor Name - Please Print	Date

Return to Fax: (866) 329-1437 • International Fax: (702) 263-1520

022601382

--3 012219

GES shall have no liability to any party for damage or injuries caused by exhibitor or its third party agents. It is the Exhibitor's responsibility to provide its EACs with all show rules and regulations as set forth in the exhibitor space lease and the Exhibitor Services Manual. Exhibitor agrees to indemnify and defend GES for the actions of its agents and exhibitor appointed contractors. The Exhibitor agrees that it is ultimately responsible for all services in connection with the exhibit, including freight, rentals and labor. Exhibitor agrees to be responsible for any losses, damages or injuries that are caused by or attributed to EACs that are not covered or provided by EAC's insurance.



Agreement and Rules and Regulations between GES and EAC

All orders are governed by the GES Payment Policy and GES Terms & Conditions of Contract as specified in this Exhibitor Services Manual.

First Hawaiian International Auto Show Hawaii Convention Center March 29 - 31, 2019

Form Deadline Date: February 25, 2019

Company Name

Phone Number

Booth Number



Attention:

This form must be completed by the EAC.

The undersigned Exhibitor Appointed Contractor (EAC) has been designated by an exhibitor to perform certain services for the exhibitor at the above referenced show. In consideration of the show organizer and GES permitting the EAC to perform such services at the show, the EAC and GES hereby agree as follows:

Rules and Regulations

- EAC agrees to comply with all rules and regulations of the show as outlined in this agreement, the Exhibitor Services Manual, including all union rules and regulations, and accept liability for any negligent actions.
- EAC agrees that it must ascertain and comply with all rules and regulations of the venue, Show Management, and/or the Official Service Provider in order to create a safe work environment. A failure to do so can result in a delay or termination of your right to continue work if the condition cannot be corrected.
- EAC agrees that the show site, dock and surrounding areas are active work zones and the EAC, its agents, employees and representatives are present at their own risk. Entry into the dock area is prohibited.
- EAC must have all business licenses and permits required by the State and City governments and the convention facility management prior to commencing work. A certificate of insurance naming GES as an additional insured with appropriate insurance limits prepared by the EAC's insurance agent must be submitted to GES at least 30 days prior to the first date of move-in.
- 5. This Agreement and Rules and Regulations between GES and EAC must be completed by an authorized representative of EAC and returned to GES before the deadline noted above.
- If the EAC fails to provide the documentation required in paragraphs 4 and 5 above, the exhibitor will be required to use GES for such services at 6 the prevailing rates set forth in the Exhibitor Services Manual.
- EAC shall provide, if requested, evidence to GES that it possesses applicable and current labor contracts and must comply with all labor agreements and practices. The EAC must not commit or allow to be committed by persons in its employment any acts that could lead to work stoppages, strikes or labor problems.
- EAC will be responsible for all reasonable costs related to its operation, including overtime pay for stewards, restoration of exhibit space to its initial condition, etc. Where applicable a one hour minimum labor charge will be charged at the appropriate steward rate of pay per day/per union to either the EAC/exhibitor depending upon the billing arrangement set up with GES (based upon EAC not number of booths).
- The show aisles and public spaces are not part of the exhibitor's booth. Therefore, EAC is required to confine all activities to the exhibit space of the exhibitor who has given a valid order for services. Exhibitors may be charged for costs related to movement of its property if the EAC does not contain its operations within the confines of the booth. No service desks, storage areas or other work facilities will be located anywhere in the building. The show aisles and public space are not a part of the exhibitor's booth space and must be kept clear at all times.
- 10. During show hours, only EACs with exhibit badges will be permitted on the exhibit floor. No EAC will be permitted on the exhibit floor during show hours without the proper Convention name badge supplied by the exhibiting company. EAC must furnish Show Management and GES with the names of all on-site employees who will be working on the show floor and ensure that they have and wear identification badges at all times necessary as determined by Show Management.
- 11. EAC has uploaded certificates of insurance through CertFocus, confirming the following required insurance:
 - Commercial General Liability, including contractual liability, with limits of not less than \$1,000,000 each occurrence, \$2,000,000 general aggregate and \$2,000,000 products & completed operations aggregate.
 - Automobile Liability with a limit of not less than \$1,000,000 combined single limit each accident. All owned, hired and non-owned boxes marked.
 - Workers Compensation, as required by law, with Employers Liability Limits of not less than \$1,000,000 each accident, \$1,000,000 disease - each employee and \$1,000,000 disease - policy limit.
 - Umbrella/Excess Liability with a limit of not less than \$1,000,000 each occurrence/aggregate.
 - All Policies (except Worker's Compensation) shall name GES (Official Service Provider), Motor Trend Group, LLC (Show Management), First Hawaiian International Auto Show (Show) and Hawaii Convention Center (Facility) as additional insureds on a primary and noncontributory basis per the attached sample certificate of insurance. Umbrella follows form.
- 12. EAC agrees to indemnify, defend and hold the Show Management, the Facility and GES harmless from and against any and all claims, lawsuits, demands, liability, costs and expenses, including reasonable attorney's fees and court costs, arising out of EAC's operations, including supervision of GES provided labor. EAC also agrees to reimburse GES for all attorney's fees and costs incurred in connection with any and all claims, lawsuits and counterclaims that should arise out of EAC's failure to adhere to the terms of this agreement.
- 13. Solicitation of business on the show floor is strictly prohibited. If EAC attempts to provide services designated to another party as "exclusive" or is discovered soliciting on the show floor including the distribution of official company literature, or otherwise does not comply with the rules, the company may be removed from the show floor, and the exhibitor will not be able to use that company for the remainder of the event.
- 14. EAC/ exhibitor may not move freight from one booth to another booth, or to meeting rooms. GES must provide labor.
- 15. EAC must coordinate all of its activities with GES.
- The exhibitor or its EAC should order services required from GES and the Exhibit Hall in advance. Ordering labor or services onsite (which contractors may not be prepared to provide immediately) may delay the set-up of your booth or force your set-up into overtime.



Agreement and Rules and Regulations between GES and

All orders are governed by the GES Payment Policy and GES Terms & Conditions of Contract as specified in this Exhibitor Services Manual.

First Hawaiian International Auto Show Hawaii Convention Center March 29 - 31, 2019

Form Deadline Date: February 25, 2019

Company Name Email Phone Number **Booth Number**

Rules and Regulations (continued)

- 17. The exhibitor or its EAC should take steps to protect the exhibitor and the EAC's product in the booth by arranging for booth security and/or cages. GES is not responsible for items left unattended on the show floor.
- 18. EAC agrees GES is not responsible for any items stored in empty containers. Do not store empty cartons inside of empty crates. Cartons are returned from storage before crates so exhibitors may begin packing their product.
- 19. EAC/exhibitor agrees to keep "No Freight Aisles" clear at all times. If GES is required to rearrange any material situated in a clearly identified "No Freight Aisle," the exhibitor or the EAC depending upon the billing arrangements with GES will be charged a one hour minimum for forklift rental
- 20. EAC/exhibitor agrees that all outbound freight bills should be turned into the service desk on a timely basis. Holding freight bills until late in the day or turning in large amounts of freight bills to the GES Servicenter at one time may delay outbound truck scheduling and subsequently force your loading out into overtime.
- 21. During tear down, pull all manageable structures back from aisle carpet lines. Electronics, mannequins, etc. should be placed in the center of the
- 22. Be aware of vehicle traffic inside and outside of the facility. All attendees should be aware of their surroundings and all individuals are solely responsible for their own safety in parking lots, driveways, access roads and non-exhibit hall areas.
- 23. Label empty cartons and crates for storage as soon as they are ready. Holding back on "empties" only adds congestion to the aisles.
- 24. For services such as electrical, plumbing, telephone, cleaning and drayage, no service provider other than the Official Service Provider will be approved. This regulation is necessary due to licensing, insurance and work done on equipment and facilities owned by parties other than the exhibitor. Exhibitors shall provide only the material and equipment they own and those materials are to be used only in their exhibit space.
- 25. Smoking is prohibited in most facilities. Smoking shall only be allowed in designated areas.
- 26. This agreement is to be interpreted under the laws of the State of Nevada.

Authorized Signature of EAC:

27. A faxed signature will serve as an original signature and will stand as a fully executed agreement once faxed to and received by GES.

Please X Sign Authorized EAC's Signature Authorized EAC's Name - Please Print Date Return to: GES, 7000 Lindell Road, Las Vegas, NV 89118 Printed Name:

Address:	City:		State:	Zip/Postal Code:	
Contact Name at Show Site:					
Office Phone:		Cell Phone at Show Site:			
Official Use Only					
Accepted by GES Authorized Representative:					

022601382 013019 Title:

Company:

Authorized Signature

Authorized Name - Please Print

--4 011119



Show Site Work Rules

All orders are governed by the GES Payment Policy and GES Terms & Conditions of Contract as specified in this Exhibitor Services Manual.

First Hawaiian International Auto Show Hawaii Convention Center March 29 - 31, 2019

Union Information

To assist you in planning your participation in your show, we are certain you will appreciate knowing in advance that union labor will be required for certain aspects of your exhibit handling.

Decorators Union - Local 831

Members of this union claim jurisdiction over all set-up and dismantling of exhibits including signs and carpet installation. This does not apply to the unpacking and placement of your merchandise. You may set-up your exhibit display if one person can accomplish the task in less than one (1) hour without the use of tools.

If your exhibit preparation, installation, or dismantling requires more than one (1) hour, you must use union personnel supplied by the Official Service Contractor.

As an exhibitor, you will be pleased to know that when union labor is required, you may provide your company personnel to work along with a union installer in Southern California on a one-to-one basis.

Teamsters Union

Members of this union claim jurisdiction on the operation of all material handling equipment, all unloading and reloading, and handling of empty containers. An exhibitor may move materials that can be carried by hand, by one person in one trip, without the use of dollies, hand trucks or other mechanical equipment.

Electrical Union

Members of the IBEW claim jurisdiction for hard wiring ordered outlets to the line side of the exhibitors' equipment and wiring of caps over 120 volts to the raw cord feeding exhibitors' equipment. All plugs over 120 volts will be plugged in by electrical union personnel. Exhibitors may plug in their own plugs of 120 volts to their ordered outlets.

Gratuities

Our work rules prohibit the solicitation or acceptance of tips in cash, product or gifts in kind by any employee (union or non-union). Our employees are paid appropriate wages denoting professional status, therefore tipping of any kind is not allowed.

Work Zone

Customer acknowledges that the show site and surrounding areas are active work zones. Customer, its agents, employees and representatives are present at their own risk.

Always Honest Hotline

GES requires the highest standards of integrity from all employees. Please call our confidential Always Honest Hotline at (866) 225-8230 to report fraudulent or unethical behavior.



Stop. Think. Safety.

All orders are governed by the GES Payment Policy and GES Terms & Conditions of Contract as specified in this Exhibitor Services Manual.

First Hawaiian International Auto Show Hawaii Convention Center March 29 - 31, 2019



Safety is very important for everyone working in the Exhibit Hall.

GES values safety throughout our organization and demonstrates it in the work we perform. By following the safety guidelines below you will be doing your part in creating a safe work environment.

Safety Guidelines:

- Only authorized personnel and employees allowed, all others are prohibited.
- This is an active work zone.
- All exhibitors and attendees enter at their own risk. Do not enter the dock/yard areas.
- · Stay clear of heavy machinery.
- Never stand on furniture.
- · Wear closed toe shoes.
- · Clean up or report spills.
- · Keep aisles free and clear of any and all debris.
- · Practice good housekeeping.
- Check electrical cords for damage.
- · Protect valuables at show site.
- · Report any fires immediately.

If you notice anything unsafe please contact a GES employee immediately.

No individuals under the age of 18 are permitted on the show floor at any time. Show sites during these times are similar to a construction zone and considered to be hazardous. OSHA regulations prohibit minors from being present in a hazardous work environment.



Fire Regulations

All orders are governed by the GES Payment Policy and GES Terms & Conditions of Contract as specified in this Exhibitor Services Manual.

First Hawaiian International Auto Show Hawaii Convention Center March 29 - 31, 2019

General Fire Prevention Regulations

Nothing may be taped, nailed, tacked or otherwise affixed to ceilings, painted surfaces, fire sprinklers, columns, fabric or decorative walls. All decorative materials must be flameproof in accordance with the public Safety and Fire Regulations. This includes drapes, banners, all decorative fabrics, poster paper, foam core boards, as well as all hanging, curtains, and drops, projection screens, plastics and all other decorative material.

Please abide by the following regulations:

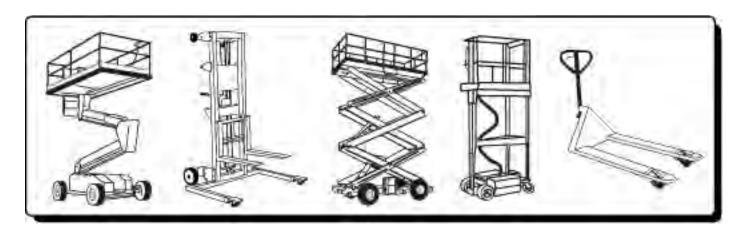
- I. Display coverings and drapery must be flame resistant.
- II. Empty cartons and boxes must be removed from the hall prior to the opening of the exhibit and returned at the conclusion. Empty crates may not be stored behind drapes or under tables. Packing materials should be placed in the empty boxes.
- III. All aisles and fire exits must be clear at all times. Easels, signs, etc. may not be placed beyond the booth area into the aisles.
- IV. No flammable or explosive substance will be permitted in the exhibit hall.
- V. Smoking is prohibited in the exhibit area, freight docks or public areas of the convention facility. Smoking is only permitted in designated areas determined by the facility.
- VI. No holes may be drilled, cored, or punched in the building.
- VII. No painting or signs, displays, or other objects are permitted in the building.
- VIII. No adhesive-backed (stick-on) decals, or similar items may be distributed or used in the building.
- IX. Vehicles must have battery cables disconnected. The gas tank must either be taped shut, or have a lockable gas cap, and may contain no more than a quarter tank of fuel.
- X. No sample food and/or beverage products may be distributed by exhibitors without facility permission.
- XI. No lighter-than-air balloons are permitted in the building.
- XII. No smoke machines, lasers or fog machines are permitted.



Operation of All Mechanical Lifts

All orders are governed by the GES Payment Policy and GES Terms & Conditions of Contract as specified in this Exhibitor Services Manual.

First Hawaiian International Auto Show Hawaii Convention Center March 29 - 31, 2019





Attention all exhibitors:

- The operation or use of all motorized equipment for installation of booth structures or signs is not permitted by exhibitors or their appointed contractors.
- The operation or use of motorized or mechanical equipment, including mechanical scooters and carts, is not permitted by exhibitors or their appointed contractors for material handling. The use or prohibition of motorized scooters is controlled by and subject to the facility's rules, regulations and guidelines.
- All lifts, scooters, pallet jacks, dollies and manpower must be provided by the official service provider.
- Scooters and carts may only be used by the individuals to whom the scooters and carts are issued. GES equipment is for use by GES employees only. Please do not take it for your use.

Work Zone



Customer acknowledges that the show site and surrounding areas are active work zones. Customer, its
agents, employees and representatives are present on the show floor at their own risk.

Thank you for your complete cooperation.



GES Payment Policy

All orders are governed by the GES Payment Policy and GES Terms & Conditions of Contract as specified in this Exhibitor Services Manual.

First Hawaiian International Auto Show Hawaii Convention Center March 29 - 31, 2019

Payment for Services

GES requires payment in full at the time services are ordered. Further, GES requires that you provide a credit card authorization with your initial order. For your convenience, we will use this authorization to charge your account for services, which may include labor, material handling, or any applicable fuel or energy surcharges.

Discount Prices

To qualify for discount pricing, orders must be received with payment on or before the discount price deadline(s).

Method of Payment

GES accepts MasterCard, Visa, American Express, check and bank ACH/Wire transfer. Payments at show site must be made via GES-accepted credit card, check, or wire transfer. GES will not accept cash payments at show site.

Purchase orders are not considered payment. All payments must be made in U.S. funds drawn on a U.S. Bank. Exhibitors will be charged a \$50.00 fee for returned NSF checks.

Third Party Billing

Each exhibiting firm is ultimately responsible for all charges incurred on its behalf. GES reserves the right to institute collection action against the exhibitor if the authorized third party does not pay. See Third Party Billing Request form.

Tax Exempt

If you are tax exempt in the state in which you will be exhibiting, you must provide a Sales Tax Exemption Certificate for that state. Please send the above information to the GES office for this show.

Taxes vary by location and will be added to your invoice if you do not submit your tax exempt certificate prior to the deadline.

Adjustments and Cancellations

No adjustments to invoices will be made after the close of the show.

Please refer to the individual forms for labor and furnishings for cancellation fees. All orders cancelled by the Exhibitor or due to the cancellation of an event or their non-participation may be subject to cancellation fees equal to 50% - 100% of the total order, based upon the status of move-in, work performed and/or GES set-up costs or expenses.

A minimum non-refundable deposit of \$25.00 will be applied towards the invoice, unless there is a cancellation of your order. Additionally, GES retains the right to implement/assess a fuel or energy surcharge on all services as necessary based upon market conditions.



All orders are governed by the GES Payment Policy and GES Terms & Conditions of Contract as specified in this Exhibitor Services Manual.

First Hawaiian International Auto Show Hawaii Convention Center March 29 - 31, 2019

GES Terms & Conditions are subject to change at GES' sole discretion without notice to any parties.

I. Definitions

GES: GES as referenced hereinafter shall include, but is not limited to the following services: electrical (a/k/a TSE/Trade Show Electrical), rigging, material handling, installation and dismantle, and logistics provided by GES personnel to exhibitor pursuant to any purchase of Services. Agents: GES' agents, sub-contractors, carriers and the agents of each; Customer: Exhibitor or other party requesting Services from GES; Goods: Exhibits, property and commodities of any type for which GES is requested to perform Services; Carrier: Motor carrier, van line, air carrier or air or surface freight forwarder; Shipper: Party who tenders Goods to Carrier for transportation; Cold Storage: Holding of Goods in a climate controlled area; Accessible Storage: Holding of Goods in an area from which Goods may be removed during shows; Services: Warehousing, transportation, drayage, unsupervised labor, supervised labor and/or related services; Show Site: The venue or place where an exposition or event takes place; Supervised Labor (OK TO PROCEED): Union labor that is provided to a Customer to install or dismantle a booth or exhibit space, and is supervised and/or directed by GES; Unsupervised Labor (DO NOT PROCEED): Union labor that is provided to a Customer to install or dismantle a booth or exhibit space and pursuant to Customer's election is not supervised and/or directed by GES. Customer assumes the responsibility and any liability arising therefrom, for the work of union labor when Customer elects to use unsupervised labor.

II. Scope

These Terms and Conditions shall be binding upon Customer, GES, and their respective Agents and representatives, including but not limited to Customer contracted labor such as Customer Appointed Contractors and Installation and Dismantle Companies, and any other party with an interest in the Goods. Each shall have the benefit of and be bound by all provisions stated herein, including but not limited to time limits and limitations of liability.

III. Customer Obligations

a. <u>Payment for Services</u>: Customer shall be liable for all unpaid charges for services performed by GES or agents. Customer authorizes GES to charge its credit card directly for services rendered on Customer's behalf after departure, by placing an order online, via fax, phone or through a work order on site. Payments at show site must be made via GES-accepted credit card, check, or wire transfer. GES will not accept cash payments at show site.

b. <u>Credit Terms:</u> All charges are due before Services are performed unless other arrangements have been made in advance. GES has the right to require prepayment or guarantee of the charges at the time of request for Services. A failure to pay timely will result in Customer having to pay in advance for future Services. GES retains its right to hold Customers" Goods for non-payment. If a credit card is provided to GES, GES is authorized to bill to such credit card any unpaid charges for Services provided to Customer, including charges for return shipping. Any charges not paid within 30 days of delivery will be subject to interest at 1.5% per month until paid.

IV. Mutual Obligation Indemnification

a. <u>Customer to GES:</u> Customer shall defend, hold harmless and indemnify GES from and against any claims, lawsuits, demands, liability, costs and expenses, including reasonable attorneys' fees and court costs, resulting from any injury to or death of persons, or damage to property other than Goods, relating to or arising from performance of Services herein. Customer agrees to indemnify and hold GES harmless for any and all acts of its representatives and agents, including but not limited to Customer Appointed Contractors and Installation and Dismantle Companies, any subtenant or other user of its space or any agents or employees engaged in business on behalf of Customer or present at Customers' invitation, including supervision of labor secured through GES. Customer's obligations under this provision shall not apply to GES' own negligence and/or willful misconduct. CUSTOMER ACKNOWLEDGES THAT THE SHOW SITE IS AN ACTIVE WORK ZONE AND CUSTOMER, ITS AGENTS, EMPLOYEES AND REPRESENTATIVES ARE PRESENT AT THEIR OWN RISK.

b. <u>GES to Customer:</u> To the extent of GES's own negligence and/or willful misconduct and subject to the limitations of liability below, GES shall defend, hold harmless and indemnify Customer from and against any claims, lawsuits, demands, liability, costs and expenses including reasonable attorneys' fees and court costs, resulting from any injury to or death of persons or damage to property other than Goods. GES' obligations under this provision shall not apply to claims for bodily injury arising a) from Customer's presence in areas which have been marked as "off limits to exhibitors"; and b) when exhibitors are present in the facility prior or subsequent to the effective dates or hours of Exhibitor's space lease with show management.

V. Disclaimer and Limitation of Liability

UNDER NO CIRCUMSTANCES WILL ANY PARTY BE LIABLE FOR SPECIAL, INCIDENTAL, CONSEQUENTIAL INDIRECT OR PUNITIVE DAMAGES, INCLUDING BUT NOT LIMITED TO LOSS OF PROFITS OR INCOME. GES SHALL BE LIABLE, SUBJECT TO THE LIMITATIONS CONTAINED HEREIN, FOR LOSS OR DAMAGE TO GOODS ONLY IF SUCH LOSS OR DAMAGE IS CAUSED BY THE DIRECT NEGLIGENCE OR WILLFUL MISCONDUCT OF GES. CLAIMS PRESENTED FOR LOSS OR DAMAGE ARISING OUT OF INCIDENTS REFERENCED IN SECTION VI HEREIN WILL BE DENIED.

VI. No Liability for Loss or Damage to Goods

- a. <u>Condition of Goods:</u> GES shall not be liable for damage, loss, or delay to uncrated freight, freight improperly packed, glass breakage or concealed damage. GES shall not be liable for ordinary wear and tear in handling of Goods or for damage to shrink wrapped Goods. All Goods shall be able to withstand handling by heavy equipment, including but not limited to forklifts, cranes, or dollies. It is the Customer's responsibility to ensure that Goods are packaged correctly prior to shipment or movement on or off the Show floor.
- b. Receipt of Goods: GES shall not be liable for Goods received without receipts, freight bills or specified unit counts on receipts or freight bills or for bulk shipments (i.e., UPS, air freight, or van lines). Such Goods shall be delivered to booth without the guarantee of piece count or condition.
- c. <u>Force Majeure:</u> GES shall not be liable for loss or damage that results from Acts of God, weather conditions, act or default of Customer, shipper, or the owner of the Goods, inherent nature of the Goods, public enemy, public authority, labor disputes and acts of terrorism or war.
- d. Cold Storage: Goods requiring cold storage are stored at Customer's own risk. GES assumes no liability or responsibility for Cold Storage.
- e. <u>Accessible Storage:</u> GES assumes no liability for loss or damage to Goods while in Accessible Storage. Storage charges are for the use of space and are not a form of insurance, or a guarantee of security.
- f. <u>Unattended Goods:</u> GES assumes no liability for loss or damage to unattended Goods received at Show Site at any time from the point of receipt of inbound Goods until the loading of the outbound Goods, including the entire term of the respective show or exhibition. Customer is responsible for insuring its own Goods for any and all risk of loss.
- g. <u>Empty Storage</u>: GES assumes no liability for loss or damage to Goods or crates or the contents therein, while containers are in Empty Storage. It is Customer's sole responsibility to affix the appropriate labels available at the GES Service Desk for empty container storage, and ensures that any pre-existing empty labels are removed.
- h. <u>Forced Freight:</u> GES is not liable for Customer Goods left on the show floor after the show closing deadline, with or without a Material Handling Services/Straight Bill of Lading signed by Customer. It is Customer's responsibility to complete accurate paperwork for shipping and to ensure Customer Goods are properly labeled. If Customer Goods remain on the floor after the show closing deadline, GES has the right to remove the Customer Goods. GES is authorized by Customer to proceed in the manner chosen by Customer on the Order for Material Handling Services/Straight Bill of Lading, if one has been completed, or otherwise to ship Customer Goods at the discretion of GES and at Customer's expense. GES shall incur no liability for such shipment. GES retains the right to dispose of Customer Goods without liability if left on the show floor unattended, without labels or not correctly labeled.
- i. <u>Concealed Damage:</u> GES shall not be liable for concealed loss or damage including but not limited to; glass, electronic equipment, prototypes, original art, uncrated Goods, or improperly packaged or labeled Goods.
- j. <u>Unattended Booth:</u> GES shall not be liable for any loss or damage occurring while the Goods are unattended in Customer's booth at any time including, but not limited to, the time the Goods are delivered to the dock until the time the Goods are received by Customers" chosen carrier. All Material Handling Forms and/or Straight Bills of Lading covering outgoing Goods submitted to GES will be checked at the time of pickup from the booth and corrections to the count or condition will be documented where discrepancies exist.
- k. <u>Hanging items from Booth:</u> Customer shall not hang any articles, merchandise, product, advertisements, or other similar items from GES supplied booth materials, (this includes but is not limited to GEM panels or pipe and drape), utilized in Customer's own booth set up or in areas occupied by the show organizer or third parties. If Customer does hang any prohibited items, Customer alone shall be held liable for any damages, costs, actions or injuries resulting from the hanging of such item(s). GES shall have no liability for any damages, costs, actions or injuries arising out of Customer's failure to comply with this provision.

VII. Measure of Damage

- a. <u>Sole Relief:</u> If found liable for any loss, GES' sole and exclusive maximum liability for loss or damage to Customer's Goods is limited to \$.50 (USD) per pound with a maximum liability of \$100.00 (USD) per container, or \$1,500.00 (USD) per shipment whichever is less.
- b. <u>Labor:</u> GES assumes no liability for loss, damage, or bodily injury arising out of Customer's supervision of GES provided union labor. If GES supervises labor for a fee, GES shall be liable only for actions or claims arising out of its negligent supervision. Such liability shall be limited to the cost to Customer of the supervised labor or the depreciated value of the Goods, whichever is less. If Customer elects to use unsupervised labor, then Customer assumes all liability for the actions or claims that arise out of such work, including but not limited to loss, damage or bodily injury and shall provide GES and show management with an indemnity, including defense costs, for any claims that result from Customers" supervision or failure to supervise assigned labor.

VIII. Miscellaneous

- a. <u>Insurance</u>: **GES IS NOT AN INSURANCE COMPANY AND DOES NOT OFFER OR PROVIDE INSURANCE**. It is the obligation of Customer to ensure Goods are insured at all times. Loss or theft of the Goods in storage or in transit to and from the show and or while on the show floor is the sole responsibility of Customer. GES recommends Customer arrange for all Risk Coverage.
- b. Notice of Loss or Damage: In order to have a valid claim, notice of loss or damage to Goods must be given to GES or its agent within 24 hours of occurrence (as evidenced in an Incident Report completed at Show Site by GES) or delivery of outbound Goods.
- c. Filing of Claim: Any claim for loss or damage to Goods must be in writing, containing facts sufficient to identify the Goods, asserting liability for alleged loss or damage, and making claim for the payment of a specified or determinable amount of money. Such claim must be filed with the appropriate party within the time limits specified herein. Damage reports, incident reports, inspection reports, notations of shortage or damage on freight bills or other documents, do not constitute filing of a claim. Claims for Goods alleged to be lost, stolen or damaged at the Show Site must be received in writing by GES within thirty (30) days after the close of the show. Claims for Goods alleged to be lost or damaged during transit must be received by the responsible party within inine (9) months of date of delivery of Goods. GES Logistics subcontracts the movement of Goods to third party carriers. Claims for damage in transit should be made directly with your carrier as shown on the Material Handling form/ Bill of Lading. In the event of a dispute with GES, Customer will not withhold payment or any amount due GES for Services as an offset against the amount of the alleged loss or damage. Customer agrees to pay GES prior to the close of the show for all such charges and further agrees that any claim Customer may have against GES shall be pursued independently by Customer as a separate action to be resolved on its own merits. GES retains the right to pursue collection on amounts owed after show close, without regard to any amount alleged to be owed for damage, or loss.
- d. Filing of Suit: Any action at law regarding loss or damage to Goods must be filed within one (1) year of the date of declination of any part of a claim (logistics claims excluded).



These Terms and Conditions of Contract shall be governed by and construed in accordance with the applicable laws of the United States or, alternatively, and depending on jurisdiction, the laws of the State of Nevada. The parties hereby submit to jurisdiction and venue in the United States Federal District Court of Nevada, or as applicable depending upon jurisdiction, the County Circuit Court in Clark County, Nevada.

X. Advanced Warehousing/Temporary Storage/Long Term Storage

All terms and conditions relative to Advanced Warehousing/Temporary Storage/Long Term Storage are contained in separate agreements titled "Storage Agreement". In the event that a Storage Agreement is not executed between the parties, the following shall apply with respect to GES' liability for Customer's Goods. The responsibility of GES with respect to Customer's Goods is limited to the exercise of ordinary care and diligence in handling and storing of Customer's Goods. GES shall be liable only for loss or damage to Goods caused by GES' sole negligence. GES' liability is limited to \$.60 (USD) per pound with a maximum liability of \$100.00 (USD) per container, or \$1,500.00 (USD) per shipment whichever is less. In case of partial loss or damage, the maximum liability shall be prorated based on weight. GES is not responsible for any loss or damage to Goods caused by, but not limited to fire, theft, the elements, vandalism, moisture, vermin, mechanical breakdown or failure, freezing or changes in temperature, as well as any other causes beyond GES' immediate control. GES is not responsible for the marring, scratching or breakage of glass or other fragile items. GES is not liable for the mechanical functions of instruments or appliances even if such articles are packed or unpacked by GES. In no event shall GES be liable for special, incidental, indirect or consequential damages, including business loss of any kind, resulting from any damage to or loss of the Goods or from any act or failure to act. Customer pays storage fees or costs for advance warehousing for use of the space only. There is no guarantee of security or representations made by GES as to appropriateness of the conditions for Customer's Goods. The risk of loss remains Customer's alone and GES recommends the Customer carry and maintain insurance in amounts sufficient to cover its risk.

XI. Personal Data

Customer consents to GES' use of personal information ("PI") that GES receives from Customer in any manner in connection with the Show as follows: (a) GES retains PI of Customer's primary contacts (including name and email) on an ongoing basis to better serve Customer's future event needs until either GES' Privacy Policy requires deletion or Customer instructs GES to delete it; (b) GES' payment card processor stores credit card information through its expiration date for Customer's convenience, unless Customer instructs GES to delete it sooner; and (c) other uses set forth in GES' Privacy Policy published at http://www.ges.com/us/legal/privacy-policy. GES is Privacy Shield certified and protects PI with technical, organizational and other safeguards in conformity with applicable data protection laws including, without limitation, privacy laws of European Union member states. Customers may opt-out of future electronic communications from GES using the contact information provided in GES' Privacy Policy.

Payment Policy

Payment for Services: GES requires payment in full at the time services are ordered. Further, GES requires that you provide a credit card authorization with your initial order. For your convenience, we will use the credit card authorization information that you enter on the website to charge your account for services, which may include labor, material handling or any applicable fuel or energy surcharge.

Discount Prices: To qualify for discount pricing, orders must be received with payment on or before the discount deadline date.

Method of Payment: GES accepts MasterCard, Visa, American Express via this website.

Third Party Billing: Each exhibiting firm is ultimately responsible for all charges incurred on its behalf. GES reserves the right to institute collection action against the exhibitor if the authorized third party does not pay.

Tax Exempt: If you are tax exempt in the state in which you will be exhibiting, you must provide a Sales Tax Exemption Certificate for that state. Please send the above information to the GES office for this show. Taxes vary by location and will be added to your invoice, if you do not submit your tax exempt certificate prior to the deadline date.

Adjustments and Cancellations: No adjustments to invoices will be made after the close of the show. Please refer to the individual forms for labor, etc. for cancellation fees. All orders cancelled by the Exhibitor or due to the cancellation of an event or their non-participation may be subject to cancellation fees equal to 50% - 100% of the total order based upon the status of move-in, work performed and/or GES set-up costs or expenses. A minimum non-refundable deposit of \$25.00 will be applied toward the invoice, unless there is a cancellation of your order. Additionally, GES retains the right to implement/assess a fuel or energy surcharge on all services as necessary based upon market conditions.

If you have any questions regarding our payment policy, please call GES National Servicenter® at 800.475.2098 or visit the GES Servicenter® at the show.

You may choose to pay by credit card, check or bank wire transfer; however, we require your credit card charge authorization to be on file with GES even if you are paying by check or bank wire transfer. You are responsible for any wire transfer bank processing fees.

All balances must be paid upon conclusion of the event. You agree to late fees up to 1.5% per month on any balance not paid at the conclusion of the event, or balance left without appropriate credit card on file.

For your convenience, we will use the credit card authorization to charge your credit card for any additional amounts ordered by your representative or services rendered to your company for this event.

GES will charge a convenience fee for each request to reprocess payment to an alternate credit card in order to cover incremental processing costs. An alternate credit card is a credit card different than the one used to process your initial payment in accordance with GES payment policy. The convenience fee will be quoted at the time your request is made to reprocess payment. The convenience fee will be added to your account balance and settled utilizing the new credit card provided.

GES requires the highest standards of integrity from all its employees. Please call our confidential Always Honest hotline at 866.225.8230 to report fraudulent or unethical behavior.





Additional Service Order Forms







Internet Service Contract Hawaii Convention Center

Exhibitor Company Name:	Show Name:
Billing Company Name:	Show Dates:
	/ / To / /
Billing Company Address:	Incentive Order Deadline:
	14 Days Prior to 1st Day of Show Move-in
City, State / Country, Zip:	Booth / Room #:
, , , , , , , , , , , , , , , , , , ,	
Contact Name:	Phone Number:
	() -
Contact Email:	Cell Number:
	() -
On-Site Contact:	On-Site Number:
	() -

When your order is processed, you will receive an email with a link to Smart City Networks payment portal.

Payment in full is required prior to the event.

With execution of this document the Customer hereby authorizes Smart City to provide services as requested herein, is authorized to request such services and acknowledges full and complete understanding of the Terms and Conditions and Attachments.

View complete Terms & Conditions at: orders.smartcitynetworks.com/tc.aspx?center=099

Print Authorized Name Accepting Terms and Conditions:	Authorized Signature Accepting Terms and Conditions:			
Dedicated Wired Internet - Routers Allowed Connection speeds of 3Mbps and up Required for: • Web Casting • HD Streaming • Routers (wired or wireless) Includes 5 Static Public IP Addresses	Broadband Wired Internet - No Wired or Wireless Routers Connection speeds of 1.5Mbps Burstable to 3Mbps, DHCP Recommended for: • Email • Social Media • Surfing the web Includes 1 Private IP Addresses			

Additional services available — please contact us at (888) 466-6911 or visit our website

ORDER ONLINE: orders.smartcitynetworks.com/center.aspx?center=052

Incentive rate applies to orders received with payment 14 days prior to 1st day of show move-in

1. Internet Services – Routers Prohibited	QTY	Incentive	Base	On-Site	Total
a. Broadband Internet Service – Includes 1 Private IP Address		\$895	\$1,140	\$1,368	
b. Additional Device for Broadband Service, Per Device Up to 4		\$185	\$220	\$255	
If you require 6 or more devices – Please call (888) 446-6911.					
2. Dedicated Internet Services – Routers Supported					
a. Dedicated 3Mbps – Includes 5 Static IP Addresses		\$3,495	\$4,370	\$5,244	
b. Dedicated 6Mbps – Includes 5 Static IP Addresses		\$5,900	\$7,375	\$8,850	
c. Dedicated 10Mbps – Includes 5 Static IP Addresses		\$7,850	\$9,810	\$11,772	
d. Dedicated 15Mbps – Includes 5 Static IP Addresses		\$11,700	\$14,630	\$17,556	
e. Dedicated 20Mbps – Includes 5 Static IP Addresses		\$15,500	\$19,380	\$23,256	
f. Upgrade to 29 Public Static IP Addresses		\$995	\$1,194	\$1,433	
Higher Bandwidth Services Available - Please call (888) 446-6911 for	quote.				
3. Internet Equipment & Labor					
a. Switch Rental – up to 24 ports		\$185	\$225	\$270	
b. Patch Cable (up to 100') – Cat5e		\$50	\$62	\$74	
c. Labor / Floor Work – Fee Per Hour			\$125	\$125	
4. Wireless Customized Hot Spots Available – Please call (888) 446-6911 f	or quote.				
5. Special Quote – Attachment A or Statement of Work (if applicable)					
6. Distance Fee of \$500 Internet / \$100 Telephone for each line outside the	ne conventi	on venue x (#	of lines)		
SUBTOTAL					
Make Checks Payable to SMART CITY NETWORKS Send Completed Orders with Payment To: 5795 W. Badura Avenue, Suite 110 Las Vegas, NV 89118 CRAND TOTAL					
5795 W. Badura Avenue, Suite 110 Las Vegas, NV 89118 (888) 446-6911 FAX (702) 943-6001 <u>csr@smartcity.com</u>		GRAND TOTAL			
Effective January 1, 2019 – December 31, 2019	Custome	er No: 2019 – 0	52 -		



Smart City Wireless Services

Hawai'i Convention Center

Connection

CONNECT

Connect to the network name (i.e., Exhibitor Internet or Instant Internet) by following your computer's procedure for choosing available wireless networks.

OPEN BROWSER Open your browser (Internet Explorer, Firefox, Safari, or other browser). You should see a page resembling the graphic shown below. If you do not see the graphic shown, please refresh your browser.

BUY NOW

If this is your initial purchase, enter your username (email address) and password, then click BUY NOW. Follow prompts to complete your purchase or log-in. Refer to service options and limitations shown to the right.

LOGIN

If you have already created an account and are returning for additional sessions, click LOGIN.



Wireless Options

Depending on where you are in the facility, you will see both of the following SSIDs (network names). Although you may see both Exhibitor and Instant Internet, they are not actually supported in all areas. These networks are supported only in the areas designated below. Choose the option which best suits your location and requirements.

Exhibitor Internet

Available throughout the whole facility.

*Connectivity speeds up to 1.54Mbps up/down

5 GHz wireless frequency only

1 day for \$79.99

3 day for \$227.97 5% discount

5 day for \$359.95 10% discount

Instant Internet

Available in meeting rooms, common areas, and lobby areas only. Not available in exhibit halls

*Connectivity speeds up to 768k up/down

1 day for \$12.95

Free Internet

Limited to lobbies and common areas only

*Connectivity speeds up to 256k up/down

Questions

For questions regarding wireless services of any of the other wired internet and telephone services we provide, please call Smart City at 888-446-6911 or visit us online at www.smartcitynetworks.com

^{*} Each purchase is limited to one device. One account cannot be shared among multiple devices simultaneously.

Index

All orders are governed by the GES Payment Policy and GES Terms & Conditions of Contract as specified in this Exhibitor Services Manual.

First Hawaiian International Auto Show Hawaii Convention Center March 29 - 31, 2019

Α

Additional Service Order Forms, Page 70

Advance Shipping Labels, Page 30

Advance to Hawaii Shipping Labels, Page 31

Agreement and Rules and Regulations between GES and EAC, Page 60

В

Booth Layout - Hanging Signs, Page 43

C

Carpet Brochure, Page 12

Carpet Order Form, Page 13

D

Digital File Preparation, Page 18

Domestic Third Party Billing Request, Page 10

5

Exhibitor Appointed Contractors (EACs) and Third Parties, Page 59

-

Fire Regulation Information, Page 64

Forklift Order Form, Page 36

Freight Service Questionnaire, Page 33

Furniture & Accessories Order Form, Page 16

G

General Information, Page 6

GES Information and Order Forms, Page 3

GES Payment Policy, Page 66

GES Terms, Page 67

GES Terms and Conditions of Contract, Page 67

Graphics & Signage Order Form, Page 20

Н

Hanging Sign / Truss Labor Information, Page 38

Hanging Sign Labor Order Form, Page 39

Hanging Sign Shipping Labels, Page 44

Important Freight Guidelines for Hawaii, Page 25

Installation and Dismantling Order Form, Page 34

International 3rd Party Billing Request, Page 11

Internet Wireless, Page 71

М

Material Handling/Drayage Information, Page 22

Material Handling/Drayage Order Form, Page 27

Ν

Notice of Intent to Use EAC and Policies and Procedures, Page 59

0

Operation of All Mechanical Lifts, Page 65

Ρ



Index

All orders are governed by the GES Payment Policy and GES Terms & Conditions of Contract as specified in this Exhibitor Services Manual.

First Hawaiian International Auto Show Hawaii Convention Center March 29 - 31, 2019

Payment and Credit Card Charge Authorization, Page 9

Pre-Printed Bill of Lading (BOL) / Outbound Labels Request, Page 32

,	1
•	v
n	•

Shipping Labels: Advance, Page 30

Show Information, Page 4

Show Site Work Rules, Page 62

Special Handling Brochure, Page 29

Standard Furniture Brochure, Page 14

Standard Graphics Brochure, Page 21

Stop. Think. Safety., Page 63

П

Tips for New Exhibitors, Page 7

022601382

13019

