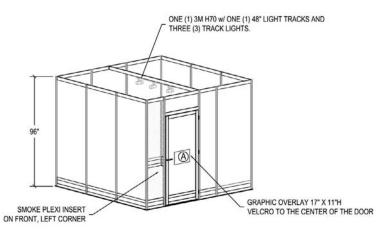
### EXECUTIVE SUITE PACKAGE TECHNICAL 10X10 SUITE

Modifications & substitutions to the Executive Suite Package are not allowed. Custom graphics, cleaning, vacuuming and additional electricity (if needed) is not included and can be ordered at the exhibitor's expense.



Qty	Туре	Insert Size	Visual Opening	Material	Color
10	Wall Panel (A)	38 <sup>1/8</sup> "W x 86 <sup>1/4</sup> "H	$37^{9/16}$ "W x $85^{3/8}$ "H	Laminate	Birch
2	Wall Panel (B)	$18^{7/16}$ "W x $86^{1/4}$ "H	17 <sup>7/8</sup> "W x 85 <sup>3/8</sup> "H	Plexi	Smoke
1	Door	3′W		Laminate	Birch
1	ID Sign	17″x11″H			
1	Table				
4	Chairs				
1	Carpet	10' x 20'			Grey
	Track lighting w/ electricity				
	Nightly vacuuming				



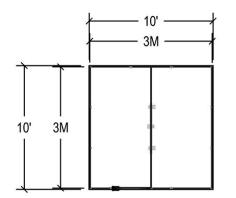
### **REQUIRED EXHIBITOR FORM**

Exhibitors with an Executive Suite must complete the Executive Suite Setup Form by May 1, 2015

#### **ORDER YOUR GRAPHICS THROUGH GES**

GES National Servicenter Phone: 702-515-5970 Toll Free: 800-475-2098 FAX: 702-515-5790 <u>WWW.GES.COM/CHAT</u>

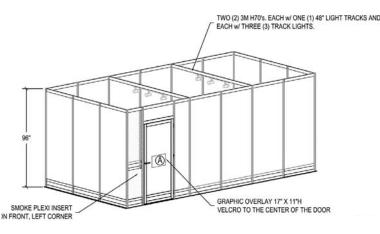
- Graphics may only be hung on the interior of the Suite. Exterior graphics are not allowed for this package
- Booth packages are the property of GES. All graphics & hanging materials used to affix them must be completely removed from walls and furnishings upon departure in order to avoid cleaning fees.

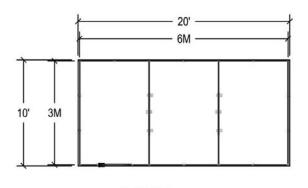


### EXECUTIVE SUITE PACKAGE TECHNICAL 10X20 CONFERENCE

Modifications & substitutions to the Executive Suite Package are not allowed. Custom graphics, cleaning, vacuuming and additional electricity (if needed) is not included and can be ordered at the exhibitor's expense.

Qty	Туре	Size	Visual Opening	Material	Color
16	1M Wall Panels	38 <sup>1/8</sup> "W x 86 <sup>1/4</sup> "H	37 <sup>9/16</sup> "W x 85 <sup>3/8</sup> "H	Laminate	Birch
1	1/2M Panels	$18^{7/16''}W \ge 86^{1/4''}H$	17 <sup>7/8</sup> "W x 85 <sup>3/8</sup> "H	Laminate	Birch
1	1/2M Panels	$18^{7/16''}W \ge 86^{1/4''}H$	$17^{7/8''}W \ge 85^{3/8''}H$	Plexi	Smoke
1	Door	3′W		Laminate	Birch
1	Locking Pedestal	24″L x 24″ D x 42″ H			Black
1	Etagere	30″L x 16″D x 70″H			Black
1	Conference Table w/ 6 Chairs	6'			Blonde
1	Display Counter	39″W x 20″ D x 40″ H			Black
1	Carpet	10' x 20'			Grey
	Track lighting w/ electricity				
	Nightly vacuuming				
		<ul> <li>16 1M Wall Panels</li> <li>1 1/2M Panels</li> <li>1 1/2M Panels</li> <li>1 1/2M Panels</li> <li>1 Door</li> <li>1 Locking Pedestal</li> <li>1 Etagere</li> <li>1 Etagere</li> <li>1 Conference Table w/ 6 Chairs</li> <li>1 Display Counter</li> <li>1 Carpet</li> <li>Track lighting w/ electricity</li> <li>Nightly</li> </ul>	16       1M Wall Panels       38 <sup>1/8"</sup> W x 86 <sup>1/4"</sup> H         1       1/2M Panels       18 <sup>7/16"</sup> W x 86 <sup>1/4"</sup> H         1       1/2M Panels       18 <sup>7/16"</sup> W x 86 <sup>1/4"</sup> H         1       1/2M Panels       18 <sup>7/16"</sup> W x 86 <sup>1/4"</sup> H         1       Door       3'W         1       Locking Pedestal       24"L x 24" D x 42" H         1       Etagere       30" L x 16" D x 70" H         1       Conference Table w/ 6 Chairs       6'         1       Display Counter       39" W x 20" D x 40" H         1       Carpet       10' x 20'         Track lighting w/ electricity       Nightly	16       1M Wall Panels $38^{1/8"}$ W x $86^{1/4"}$ H $37^{9/16"}$ W x $85^{3/8"}$ H         1       1/2M Panels $18^{7/16"}$ W x $86^{1/4"}$ H $17^{7/8"}$ W x $85^{3/8"}$ H         1       1/2M Panels $18^{7/16"}$ W x $86^{1/4"}$ H $17^{7/8"}$ W x $85^{3/8"}$ H         1       1/2M Panels $18^{7/16"}$ W x $86^{1/4"}$ H $17^{7/8"}$ W x $85^{3/8"}$ H         1       1/2M Panels $18^{7/16"}$ W x $86^{1/4"}$ H $17^{7/8"}$ W x $85^{3/8"}$ H         1       Door $3'$ W $12^{7/16"}$ W x $85^{3/8"}$ H         1       Door $3'$ W         1       Locking Pedestal $24''$ L x $24''$ D x $42''$ H         1       Etagere $30''$ L x $16''$ D x $70''$ H         1       Conference Table of w/ 6 Chairs $6'$ 1       Display Counter $39''$ W x $20''$ D x $40''$ H         1       Carpet $10'$ x $20'$ Track lighting w/ electricity       Ind y x $20''$ D x $40''$ H         Nightly       Nightly       Nightly	16       1M Wall Panels       38 <sup>1/8</sup> "W x 86 <sup>1/4</sup> " H       37 <sup>9/16</sup> "W x 85 <sup>3/8</sup> " H       Laminate         1       1/2M Panels       18 <sup>7/16</sup> "W x 86 <sup>1/4</sup> " H       17 <sup>7/8</sup> "W x 85 <sup>3/8</sup> " H       Laminate         1       1/2M Panels       18 <sup>7/16</sup> "W x 86 <sup>1/4</sup> " H       17 <sup>7/8</sup> "W x 85 <sup>3/8</sup> " H       Laminate         1       1/2M Panels       18 <sup>7/16</sup> "W x 86 <sup>1/4</sup> " H       17 <sup>7/8</sup> "W x 85 <sup>3/8</sup> " H       Plexi         1       Door       3'W       Laminate         1       Locking Pedestal       24"L x 24" D x 42" H       Laminate         1       Locking Pedestal       24"L x 24" D x 42" H       Laminate         1       Etagere       30" L x 16" D x 70" H       Laminate         1       Conference Table w/ 6 Chairs       6'       Laminate         1       Display Counter       39" W x 20" D x 40" H       Laminate         1       Carpet       10' x 20'       Laminate         1       Carpet       10' x 20'       Laminate         1       Nightly       Laminate       Laminate





PLAN VIEW

### **REQUIRED EXHIBITOR FORM**

Exhibitors with an Executive Suite must complete the Executive Suite Setup Form by May 1, 2015

#### **ORDER YOUR GRAPHICS THROUGH GES**

GES National Servicenter Phone: 702-515-5970 Toll Free: 800-475-2098 FAX: 702-515-5790 WWW.GES.COM/CHAT

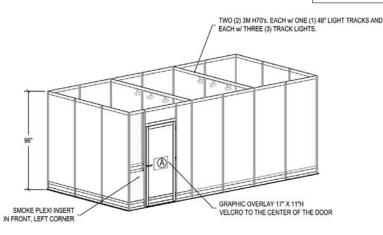
- Graphics may only be hung on the interior of the Suite. Exterior graphics are not allowed for this package
- Booth packages are the property of GES. All graphics & hanging materials used to affix them must be completely removed from walls and furnishings upon departure in order to avoid cleaning fees.

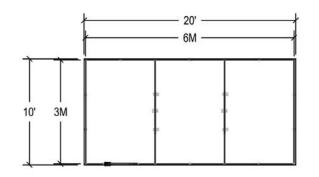
### EXECUTIVE SUITE PACKAGE TECHNICAL 10X20 LOUNGE

Modifications & substitutions to the Executive Suite Package are not allowed. Custom graphics, cleaning, vacuuming and additional electricity (if needed) is not included and can be ordered at the exhibitor's expense.



Qty	Туре	Size	Visual Opening	Material	Color
16	1M Wall Panels	38 <sup>1/8</sup> "W x 86 <sup>1/4</sup> "H	37 <sup>9/16</sup> "W x 85 <sup>3/8</sup> "H	Laminate	Birch
1	1/2M Panels	$18^{7/16''}W \times 86^{1/4''}H$	17 <sup>7/8</sup> "W x 85 <sup>3/8</sup> "H	Laminate	Birch
1	1/2M Panels	$18^{7/16''}W \times 86^{1/4''}H$	17 <sup>7/8</sup> "W x 85 <sup>3/8</sup> "H	Plexi	Smoke
1	Door	3′W		Laminate	Birch
2	Chairs				Black
1	End Table				Black
1	Locking Pedestal	24″L x 24″ D x 42″ H			Black
1	Etagere	30″ L x 16″ D x 70″ H			Black
1	Round Table w/ 4 Chairs	30″ H x 40″ Diameter			Black
1	Display Counter	39″W x 20″D x 40″H			Black
1	Carpet	10' x 20'			Grey
	Track lighting w/ electricity				
	Nightly vacuuming				





PLAN VIEW

### **REQUIRED EXHIBITOR FORM**

Exhibitors with an Executive Suite must complete the Executive Suite Setup Form by May 1, 2015

### **ORDER YOUR GRAPHICS THROUGH GES**

GES National Servicenter Phone: 702-515-5970 Toll Free: 800-475-2098 FAX: 702-515-5790 WWW.GES.COM/CHAT

- Graphics may only be hung on the interior of the Suite. Exterior graphics are not allowed for this package
- Booth packages are the property of GES. All graphics & hanging materials used to affix them must be completely removed from walls and furnishings upon departure in order to avoid cleaning fees.

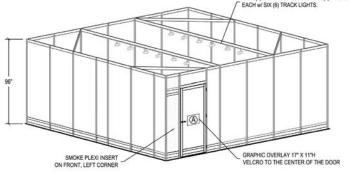
### EXECUTIVE SUITE PACKAGE TECHNICAL 20X20 CONFERENCE

Modifications & substitutions to the Executive Suite Package are not allowed. Custom graphics, cleaning, vacuuming and additional electricity (if needed) is not included and can be ordered at the exhibitor's expense.



Qty	Туре	Size	Visual Opening	Material	Color
21	1 M Wall Panels	38 <sup>1/8</sup> "W x 86 <sup>1/4</sup> "H	$37^{9/16''}W \ge 85^{3/8''}H$	Laminate	Birch
3	1/2 M Wall Panels	18 <sup>7/16</sup> "W x 86 <sup>1/4</sup> "H	17 <sup>7/8</sup> "W x 85 <sup>3/8</sup> "H	Laminate	Birch
1	1/2 M Wall Panels	$18^{7/16}$ W x $86^{1/4}$ H	17 <sup>7/8</sup> "W x 85 <sup>3/8</sup> "H	Plexi	Smoke
1	Door	3′W		Laminate	Birch
1	Locking Pedestal	24″L x 24″ D x 42″ H			Black
1	Etagere	30″L x 16″D x 70″H			Black
7	Chairs				
2	Round Tables w/ 4 Chairs each	30" H x 40" Diameter			
1	<b>Display</b> Counter	39"W x 20" D x 40" H			Black
1	Carpet	20' x 20'			Grey
	Track lighting w/ electricity				
	Nightly vacuuming				

TWO (2) 6M H70's. EACH w/ FOUR (4) 48" LIGHT TRACKS AND



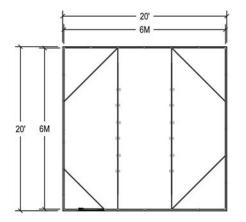
### **REQUIRED EXHIBITOR FORM**

Exhibitors with an Executive Suite must complete the Executive Suite Setup Form by May 1, 2015

#### **ORDER YOUR GRAPHICS THROUGH GES**

GES National Servicenter Phone: 702-515-5970 Toll Free: 800-475-2098 FAX: 702-515-5790 WWW.GES.COM/CHAT

- Graphics may only be hung on the interior of the Suite. Exterior graphics are not allowed for this package
- Booth packages are the property of GES. All graphics & hanging materials used to affix them must be completely removed from walls and furnishings upon departure in order to avoid cleaning fees.

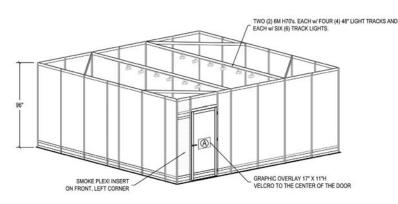


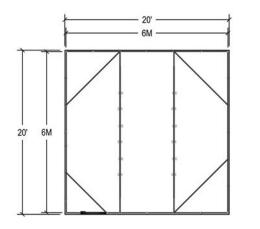
### EXECUTIVE SUITE PACKAGE TECHNICAL 20X20 LOUNGE

Modifications & substitutions to the Executive Suite Package are not allowed. Custom graphics, cleaning, vacuuming and additional electricity (if needed) is not included and can be ordered at the exhibitor's expense.



Qty	Туре	Size	Visual Opening	Material	Color
21	1 M Wall Panels	38 <sup>1/8</sup> "W x 86 <sup>1/4</sup> "H	$37^{9/16''}W \ge 85^{3/8''}H$	Laminate	Birch
3	1/2 M Wall Panels	18 <sup>7/16</sup> "W x 86 <sup>1/4</sup> "H	17 <sup>7/8</sup> "W x 85 <sup>3/8</sup> "H	Laminate	Birch
1	1/2 M Wall Panel	$18^{7/16''}W \times 86^{1/4''}H$	17 <sup>7/8</sup> "W x 85 <sup>3/8</sup> "H	Plexi	Smoke
1	Door	3'W		Laminate	Birch
2	End Tables	27" x 23" x 22"			Black
1	Coffee Table	48" x 26" x 18"			Black
2	Chairs	40" x 36" x 34"			Black
1	Loveseat	64" x 36" x 34"			Black
1	Locking Pedestal	24"L x 24" D x 42" H			Black
1	Etagere	30″ L x 16″ D x 70″ H			Black
2	Round Tables w/ 4 Chairs each	30" H x 40" Diameter			
1	Display Counter	39"W x 20" D x 40" H			Black
1	Carpet	20' x 20'			Grey
	Track lighting w/ electricity				
	Nightly vacuuming				





### **REQUIRED EXHIBITOR FORM**

Exhibitors with an Executive Suite must complete the Executive Suite Setup Form by May 1, 2015

### **ORDER YOUR GRAPHICS THROUGH GES**

GES National Servicenter Phone: 702-515-5970 Toll Free: 800-475-2098 FAX: 702-515-5790 <u>WWW.GES.COM/CHAT</u>

- Graphics may only be hung on the interior of the Suite. Exterior graphics are not allowed for this package
- Booth packages are the property of GES. All graphics & hanging materials used to affix them must be completely removed from walls and furnishings upon departure in order to avoid cleaning fees.

## EXECUTIVE SUITE SETUP FORM

### Deadline: May 1, 2015

### **DO YOU HAVE AN EXECUTIVE SUITE?**

All exhibitors with an executive suite have the opportunity to choose between conference or lounge setup. Each setup comes with different furnishings, for a complete list of furnishings and setup options for your suite size, review the Executive Suite Technicals.


If we do not receive your submission by the above date we will set booth to the DEFAULT: Conference Room Setup, any changes made on-site to furniture or setup per the exhibitor's request will be charged directly to the exhibitor at the on-site carpenter rate!

Company Name:	Booth #	
Contact:		
Phone Number:	E-Mail Address:	

### Please check one box:



Option A - Conference Setup



Option B - Lounge Setup

For a complete list of furnishing within each setup option, please review the Executive Suite Technicals

### Complete and return this form by MAY 1, 201 to GES

GES National Servicenter Phone: 702-515-5970 Toll Free: 800-475-2098 FAX: 702-515-5790 <u>WWW.GES.COM/CHAT</u>